

N° 1390

December 2022

"Training Effective Altruism"

Sultan Mehmood, Shaheen Naseer and Daniel L. Chen



Training Effective Altruism

By Sultan Mehmood, Shaheen Naseer and Daniel L. Chen¹

August 2022

Randomizing different schools of thought –via a month-long training– finds that training deputy ministers in effective altruism renders 0.4-0.6 standard deviations increase in altruism. Treated ministers increased mentalizing of others: blood donations doubled, but only when blood banks requested their exact blood type. Perspective-taking in strategic dilemmas improved. Orphanage visits and volunteering in impoverished schools also increased. We then trace the impact of the training on their policymaking: one year after training, amid official duties, ministers were 50-100% more likely to choose social policies and recommend over 4-fold additional funding for them. Overall, our results underscore that effective altruism may be a parsimonious foundation for formation of prosociality, even impacting the behavior of adults in the field and their high-stakes policymaking.

JEL Codes: J01, J24; D64; D73; M50

Keywords: economics, soft-skills, prosociality, altruism, policymakers.

Pre-Registered at AEA RCT Registry with ID AEARCTR-0006655.

¹New Economic School (E-mail: smehmood@nes.ru), Lahore School of Economics (Email: ranashaheen133@gmail.com), Toulouse School of Economics (E-mail: daniel.chen@iast.fr). AEA RCT Registry number ID is: AEARCTR-0006655. We would like to thank Peter Singer, John List, the staff at the Pakistan's Civil Service Academy and National School of Public Policy, Ray Fisman, Kevin Tobias, Moshe Hoffman, Jamil Zaki, Rosemarie Nagel, Martha Nussbaum, and seminar participants at Institute for Advanced Study in Toulouse, Paris School of Economics, Aix-Marseille University, American Political Science Association, NBER Fall Development Meeting 2021 and World Bank for their helpful suggestions and comments. We would also like to thank Chris Wickens and Benson Njogu for their invaluable assistance in coding the experiments on oTree. Sajwaar Khalid, Shilpa Rao, Sameen Tariq and Muhammad Nasif provided excellent research assistance. Daniel Chen acknowledges IAST funding from the French National Research Agency (ANR) under the Investments for the Future (Investissements d'Avenir) program, grant ANR-17-EUR-0010. This research has also benefited from financial support of the research foundation TSE-Partnership. An IRB is obtained from the Lahore School of Economics with IRB Number RERC-022021-01.

We can never survey our own sentiments and motives, we can never form any judgment concerning them; unless we remove ourselves, as it were, from our own natural station, and endeavour to view them as at a certain distance from us. But we can do this in no other way than by endeavouring to view them with the eyes of other people, or as other people are likely to view them. —Adam Smith, The Theory of Moral Sentiments (1759)

Prosociality—behavior that benefits others or society as a whole—is critical in contract enforcement, management of commons, public goods provision, establishing effective rule of law, efficient governance in societies and labor market success (Knack and Keefer, 1997; La Porta et al., 1997; Fehr and Gächter, 2002; Ostrom et al., 2002; Henrich et al., 2004; Guiso et al., 2009; Bloom and Van Reenen, 2011; Cooper and Kagel, 2016; Burks et al., 2016; Robalino and Robson, 2016; Deming, 2017; Kosse and Tincani, 2020; Gulzar and Khan, 2021). This raises an important policy question: How can prosociality be cultivated? Beyond laboratory studies showing short-term malleability of prosocial behavior, there have been few field experiments to train prosociality effectively, especially in adults. A pioneering experiment found improvements in prosociality after an early childhood intervention (Heckman et al., 2013), while recent experiments build on this and find improvements in prosociality from one year of mentoring of elementary school children (Falk et al., 2020) and from a yearlong, three-hour-per-week curriculum designed to build social cohesion in schools (Alan et al., 2021). We explore an effective, scalable way to train prosociality among adults, inspired by a philosophy associated with Peter Singer (one of the "most influential ethicists alive", Goldhill, 2016) who highlights cultivating prosociality through effective altruism (the principle that one should evaluate actions by the utility it achieves for yourself and society as a whole) (Singer, 2015).² We pre-register a horse race among different schools of thought on cultivating prosociality and test Peter Singer's effective altruism against cultivating prosociality by emphasizing the malleability of the self.

We study deputy ministers in an elite training academy in Pakistan. They are high-achieving, high-stakes decision-makers. Deputy ministers advise the President, Prime Minister and Cabinet Ministers; about 1% are chosen from about 15,000 candidates annually.

_

² Effective altruism is a project of using evidence and reason to maximize the utility of yourself and others as much as possible and taking action on this basis. Peter Singer's ideas are reported to inspire career choices of individuals, kidney donations, founding of large charitable, animal rights organizations and the whole "effective altruism movement" (Goldhill, 2016; Guardian, 2000).

When asked why they joined, about 70% reported that the main reason they joined public service is because of associated perks and power rather than joining for prosocial motives (<u>Training Academy's Internal Memo, 2020</u>). Shifting these attitudes has been a priority of the academy.

To build prosociality, we leverage recent economic insights on the increasing importance of soft-skills³ – empathy in particular (<u>Deming, 2017</u>). Perspective-taking or "putting oneself in another's shoes" (<u>Premack and Woodruff, 1978</u>) is called "Theory of Mind" by psychologists and "Degree of Strategic Reasoning" by economists. Soft-skills have been formally modeled to reduce coordination costs so that teams, organizations, and society work together more effectively, but there are three challenges: measuring soft-skills (such as teamwork and coordination), understanding the mechanisms (such as theory of mind, which is critical in models of soft-skills), and identifying causal effects (<u>Deming and Weidmann, 2021</u>). Our paper seeks to make progress on all three challenges.

We show that training high-stakes decision makers in the utility of empathy over a month increases their altruism, perspective-taking, donations of time and blood, performance in policy simulations, and actual social policy decisions. We measure altruism in the laboratory (donations to each other and to charities). We measure perspective-taking in strategic dilemmas: cooperation, coordination, and a competitive interactive setting of the "beauty contest" or "guessing game" (Nagel, 1995) – a game akin to rock paper scissors. Past studies have documented that high performance in these strategic dilemmas is associated with neural activity in the medial prefrontal cortex associated with successful mentalizing (Coricelli and Nagel, 2009) and that values encoded in a region of the prefrontal cortex are causally related to economic choices (Ballesta et al., 2020). We also observe heightened honesty in the die-rolling or "lying game" (Abeler, et al., 2019; Gneezy, et al., 2018; Fischbacher, et al. 2013). Indeed, honest public servants are important for strong governance, fiduciary duty, and rule of law.

Besides laboratory measures of altruism—such as donations to each other and to charities—we observe field evidence consistent with effective altruism, we observe altruism in the field: we solicit blood donations by volunteers at a prominent blood bank and find that blood donations increased, especially when the deputy ministers were told that their exact blood type was in need. This is consistent with effective altruism, i.e. the ministers mentalizing whether the blood donation will actually be utilized by others. Perspective-taking

_

³ Soft skills, also called non-cognitive skills, are simply the residual that is not predicted by IQ or achievement tests (<u>Deming, 2017</u>). They include skills like emotional intelligence, collaboration, teamwork and empathy.

in strategic dilemmas and donations of time via orphanage visits and volunteering in impoverished schools in the field also increase.

Six months after the intervention, a committee of senior public officials and former deputy ministers scored treated ministers more highly on teamwork and group decision-making assessments in a day-long policy simulation workshop. Behavioral change in these simulations seem to hold in the real world, when deputy ministers face policy choices having real reputational costs, implementation challenges and public budgetary constraints. That is, one year after the intervention, we observed a shift in deputy ministers' policy decisions via funding recommendations for social policies sent to the finance ministry. Treated deputy ministers ministers are at least 50% more likely to choose social policies than the control group and recommend more than 4-fold additional funding for them.

Our experiment design also provides an opportunity to do mediation analysis experimentally. A typical study observes a sequence of behavioral data to infer the earlier actions mediate the final outcomes. We use a lottery that randomly implements an earlier action to causally isolate the effect of a choice up to one year after the training intervention. We offered the ministers an opportunity to choose a book suggesting ways to cultivate empathy: Mindsight: Transform Your Brain with the New Science of Empathy by Daniel J. Siegel. It is a popular cognitive psychology book suggesting ways to cultivate empathy. We utilized a simplified Becker-Degroot-Marschak mechanism: deputy ministers could choose a high or low probability of receiving this empathy book. We reinforced our training over a month with video lectures by the author, structured discussions, and writing assignments inspired by the literature on social-emotional learning (Yeager et al., 2019; Eskreis-Winkler et al., 2019). More specifically, deputy ministers were assigned to write two essays. One essay summarized every chapter of their assigned book, and the second essay involved discussing how the materials would apply to their career. The essays were high-stakes: graded and rated in a competitive manner. Winners received monetary vouchers and peer recognition via commemorative shields, a presentation, and a discussion of their essays. Deputy ministers in each treatment group also participated in a zoom session to present, discuss the lessons and applications of their assigned book in a structured discussion. The randomization through the book lottery reveals that the (met) demand for learning about empathy is what causes the trained deputy ministers to choose and fund social policies in their official duties. Specifically, we find that the training impacts policy but only for those ministers that were assigned the empathy book (and the sequence of learning exercises associated with the book). This suggests that choosing to learn more about empathy is the causal mediation channel through which the training of effective altruism has long-term impacts. We also observe that the book assignment alone does not drive these results: it is the combination of Utilitarian treatment with the empathy book explains the results.

We horse race Peter Singer's effective altruism against Carol Dweck's malleability of the self, associated with a psychological school of thought on cultivating prosociality by emphasizing the malleability of empathy, and find little evidence of the latter, even in combination with the former. We interpret this null result in light of theoretical self-image models of Benabou and Tirole (2004, 2006, 2011). In this framework, empathetic behavior informs our identity as a prosocial person. Malleability of one's prosociality means that our behavior is less informative about our identity. Formally, utilitarian training increases the private benefits of empathy while malleability training reduces the updating of perceptions upon taking empathetic actions. Consistent with this, we find deputy ministers treated with the malleability of the self decreased their ratings on the importance of prosociality.

We demonstrate robustness of these results through a series of sensitivity analyses. First, we show the randomly assigned groups are balanced across individual characteristics. The groups are also balanced in cognitive ability as measured by pre-treatment scores on mathematics and written assessments. This balance also holds for pre-treatment outcomes related to prosociality such as baseline blood donations and "psychological assessments" conducted by a panel of psychiatrists — to screen potentially antisocial deputy ministers who pass the written assessment. The results are also robust to randomization inference and adjustments for multiple outcomes tests. Finally, experimental demand is unlikely to drive our results since (1) only those individuals whose exact blood type was requested increase their blood donations, (2) malleability treatment has no impact on prosocial behavior, (3) a placebo assessment of general quantitative skills shows they are unaffected, and (4) we observe a shift in language use in social media: the utilitarian treated group is about 20 percentage points more likely to use "we" than "I" and about 40 percentage points more likely to use "us" than "them" relative to the placebo group on their social media feeds despite an internal directive by the training academy to refrain from using social media. These facts are inconsistent with experimental demand explaining our results.

The paper contributes to several strands of the literature in economics, psychology, and philosophy. First, to the best of our knowledge, we are the first to show that theory of mind (Nagel, 1995) can be altered in adults. Theory of mind may be related to recognition of others, be it their decisions in strategic dilemmas, their reference points, their emotions, or simply as their equals. As such, our study is also related to the formation of prosociality

(Kautz et al., 2014; Kosse et al., 2020; Lindauer et al., 2020). A few randomized control trials find medium- to long-term effects of training interventions (Heckman et al., 2013; Falk et al., 2020; Alan et al., 2021; Cappelen et al., 2020). Our results suggest that the principle of effective altruism could be a parsimonious foundation for formation of prosociality in adults. This would be consistent with evolutionary theories of formation of prosociality with prosociality being plastic and mutable (Francois et al., 2018).

Second, we contribute to the literature on soft skills, which labor economists recognize as explaining large puzzles in the labor market over the last half-century (Autor et al., 2015; Deming, 2017). Soft skills are also likely a key ingredient in the personnel economics of the state. A recent literature review highlighted three important channels for improving public service in developing countries—selection, incentives, and monitoring (Finan et al., 2017)—but there was no attention paid to soft skills nor how these "technologies" of production can be enhanced after the recruitment of public officials. To be sure, changing any of these factors – selection, incentives, monitoring, and even soft skills can theoretically decrease social welfare (Ashraf et al., 2020); however, we find evidence consistent with an increase in social welfare. For instance, training in the private benefits of empathy led to increases in blood donations, in a context and time when "blood banks were practically empty" (Shaukat Khanam Hospital, 2021), and additional recommendations for orphanages that were in "abysmal condition" (SOS Children Village, <u>2021</u>).

Third, we show that training the utilitarian value of empathy can impact policy decisions. We build on recent online survey experiments estimating the impact of training ideas associated with Peter Singer on hypothetical charitable donations (Lindauer et al., 2020). We complement this important study as our work teaches Peter Singer's effective altruism in the field, with deputy ministers, and traces their impact on both prosocial behavior in the field (donations of blood and time) and social policies amid their official duties (funding recommendations to the finance ministry). As such, our study complements recent theoretical developments in modeling the motivations of high-stakes decision makers such as public servants and politicians, where self-image and prosocial behavior may be an important driver of effective service delivery (Besley and Ghatak, 2018; Barfort et al., 2019; Gulzar and Khan, 2021; Ashraf et al., 2020). We also map competing schools of thought on cultivating prosociality into these formal models and test them empirically.

This paper is organized as follows. Section I provides background information and the set-up of the experiment. Section II describes the data and empirical strategy. Section III

presents the results from the lab and the field, while Section IV reports the results of the causal mediation analysis. Section V details a series of robustness checks. A final section concludes.

I. Background: Context and Study Design

A. Background

The Pakistan Federal Administrative Service inherited its structure from the Indian Public Service of British Colonial India. This is a permanent bureaucratic authority in Pakistan, which is responsible for running the central administrative operations and hiring deputy ministers, who serve as key policy advisors to the President, Prime Minister and cabinet ministers. The government considers these policy advisors as "key wheels on which the entire engine of the state runs" (Federal Government of Pakistan, 2019).

These elite individuals are selected through competitive examinations. The first stage consists of a written examination. There is then further screening via a psychological assessment with a panel of psychiatrists who analyze their "personality traits" to determine their level of prosociality and an interview with an elite panel of senior policy makers testing their interpersonal skills and ability to work under pressure. The key requirement to be eligible to qualify for the first round written examination is to complete 16 years of education or hold a bachelor's degree in any subject. About 200 of these deputy ministers are selected out of 15,000 test takers annually, making the passing percentage about 1%. The specific cohort we study includes 14,521 candidates appearing for the first round of written examination, of which 365 passed the written examination and 213 qualified to serve by also passing psychological and interview assessments.

The deputy ministers participate in regular training programs. One of the key trainings takes place at an elite training facility referred to colloquially as the Academy. The training involves participating in workshops on various subjects such as public sector management, politics, history, economics, and professional etiquette. These public officials receive a salary of at least USD 1,000 per month depending on their seniority, as well as several perks and privileges. Specifically, the perks include free housing (a bungalow), a car, a chauffeur, a

⁴ The psychological assessment is an individual two-day-long "workshop" where each candidate, upon passing the written examination, appears before a panel of psychiatrists. They are asked to respond to images, scenarios involving vulnerable citizens and questions presented to them.

meal allowance, and domestic help. Almost 70% of them report perks and associated power as the main reason for joining the service (<u>Training Academy Internal Memo, 2020</u>).⁵

B. Study Design

We conduct a randomized evaluation implemented through a close partnership with the training Academy in Pakistan. The Academy is one of the most prestigious academies in the country providing training to elite policy makers. All activities at the Academy are mandatory. Attendance is handled strictly and becomes part of their permanent record. We obtained access to these deputy ministers during the training, where we conducted a "Soft Skills Workshop". The workshop was delivered online and was prerecorded. The workshop followed a 30 minute structured discussion revolving around the contents of the workshop. Appendix A2 provides contents of this structured discussion and Table B1 in Appendix B presents a flow chart of the timing, procedural details and set-up of the experiment.

Sample and Randomization.— The study took place with a universe of 213 public officers who qualified for service in a single year of examination. We obtained prior consent both from the participants of the study and training Academy staff to participate in the study (the exact consent prompts the ministers consented to are reported in Appendix A1). None of the participants had taken part in any prior randomized evaluation to the best of our knowledge. The 213 deputy ministers were randomly assigned to one of the four treatment arms using a random number generator: (i) utilitarian treatment (53 participants); (ii) malleability treatment (54 participants); (iii) joint utilitarian and malleability treatment (53 participants) and (iv) placebo (53 participants).⁷ The four treatments were delivered via a non-shareable and non-downloadable link containing four different training lectures. The content for the training could only be accessed by entering the unique email address of the participant (provided by the Academy). We made sure that the training link was non-downloadable and could only be opened by the randomly assigned participant according to their treatment status. 8 The training was followed by a within treatment 30-minute group discussion which was structured as follows. 2 candidates from each treatment arm were requested to answer within the treatment arm two variations of these questions: Q1. What do

⁵ As noted extensively in the literature, the associated perks are hard to value but are likely substantially larger than the USD 1,000 base salary (see e.g. <u>Finan, Olken and Pande, 2017</u>).

⁶ To protect their identity, and due to the politically sensitive nature of this experiment, we do not reveal the exact year of examination of the cohort.

⁷ Individual level randomization was performed using a random number generator in Stata.

⁸ We used the services of an expert computer scientist who blocked sharing and downloading of the training lecture. The COVID-19 pandemic also meant that the 213 officers were in their homes, dispersed all over Pakistan and were not in the usual training facility in Lahore which made it even more difficult for them to discuss the material provided to them and form new social connections.

you think was the main message of the lecture? Q2. How do you think you may apply lessons from today's lecture in your career? We reworded the question so not to sound we are merely repeating ourselves. Appendix A2 provides more details on the exact questions posed in the structured discussion.

We also conducted stratified random assignment within each treatment arm for causal mediation. In particular, we gave participants a choice to receive a book about empathy, Mindsight: Transform your Brain with the New Science of Empathy, with high or low probability. In other words, participants chose one of two lotteries. Conditional on their choice, the book was randomly assigned, which yields causal mediation analysis. To maximize comprehension and retention, building on recent scholarship on socio-emotional learning (Yeager et al., 2019; Eskreis-Winkler et al., 2019), we also asked the policy makers to summarize the key lessons from their respective lectures in a short 500 word essay. Table 1 reports individual level summary statistics by treatment group. Differences across treatment groups are small in magnitude, and almost all p-values estimates are larger than 0.10, suggesting that the randomization was effective at creating balance between the groups. For instance age, gender, birth in political capitals, asset ownership, and foreign visits are balanced across randomly assigned groups. ¹⁰ Most salient to note are pre-treatment outcomes, in particular those related to altruism. From the top rows of Table 1, we observe that baseline blood donations and scores on pre-treatment psychological assessments used to screen antisocial candidates are also balanced. The groups are also balanced in pre-treatment measures of cognitive ability such as mathematics and written examination scores, as well as non-cognitive ability interview assessments. The similarity of baseline blood donations, and across pre-treatment written, mathematics, interview and psychological assessments strongly suggest that the different treatment groups are balanced in both individual characteristics and pre-treatment altruism.

The Rollout.— The treatments were deployed as the Academy's Director sent an email to all 213 deputy ministers. The email specified that it was part of the soft-skills workshop in their training program administered by the Federal Government of Pakistan. The email instructed them to open the assigned link associated with their name and enter their email

_

⁹ It should be noted that the participation of the top leadership of the Academy and the Federal Government of Pakistan was helpful here. The email to "carefully watch the training lecture", not to discuss or share the material with any of their colleagues was sent by the Director of the Academy from his official email address to everyone. It is also important to note that the same email by the Director was sent to everyone, including the group receiving placebo training; only the assigned training lecture varied.

Following <u>Duflo et al., 2015</u>, Table 1 reports standard deviations in brackets and p-values corresponding to respective F statistics in italics.

address to access the assigned training.¹¹ They had a deadline of about three weeks to watch the training lecture and to hand in a 500-word essay on the key lessons learned from the lecture. The randomly assigned link also became inactive once they had finished watching the training lecture.¹² The academy also instructed the ministers not to share or discuss the material during the course of the whole academic year trainings are launched. We then scheduled a live Zoom meeting within each the treatment arm for the structured discussion with each treatment arm. Further details on the set-up and roll-out of the experiment can be found in the flow chart presented in Table B1 of Appendix B.

Utilitarian Treatment.— Our first treatment involved the participants watching a training lecture emphasizing the utility of empathy and how it can benefit them in their personal and professional life. The training reinforced this message by relying on two approaches: narratives and research studies, that is, both qualitative and quantitative evidence. The training lecture begins by a motivating example or a "puzzle": why profit maximizing firms like Google invest millions in training their employees in showing empathy, e.g., at the Google Empathy Lab, especially when it is costly for them. We argue this is a profit maximizing response on the part of Google. We build on this example and emphasize several (truthful) real-life stories of former deputy ministers who were known to be prosocial and empathic, as well as famous for their stellar public service record. The training goes on to present main findings and discuss several studies that back up these narrative accounts. For instance, we discuss studies that show that demonstrating empathy benefits firms by making employees better able to deal with complex social relationships and hierarchies. The training also discusses studies showing how elite agents such as CEOs and senior managers are better able to motivate their employees, reduce shirking and increase overall productivity and profits by displaying more empathy, especially towards their subordinates. The utilitarian training treatment concludes by reiterating the main message of this treatment: "Qualitative and quantitative evidence backs the idea that showing empathy is good for you. It is not just the right thing to do but also the most sensible thing to do for your performance." The questions posed in the structured discussion that followed the training are presented in Appendix A2, while the complete transcript of the video training is presented in Table B3 of Appendix B.

¹¹ It is worth reiterating that the link was individually linked with their official email address and could not be accessed by anyone else. This is possible using oTree (Chen. Schonger, and Wickens, 2016).

¹² The transcript of the email sent out to all officers is presented in Table B2 in the Online Appendix B.

¹³ The complete transcript of the training is presented in Table B3 of Appendix B.

Malleability Treatment.— Our second treatment arm was provided with training emphasizing the malleability of empathy. That is, how empathy changes over time within a person and across populations. This treatment was inspired by prior work in psychology that documents that the degree of empathy a person has is not a fixed personality trait but is rather malleable. This literature finds that reminding subjects that empathy is not fixed can increase short-term empathic behavior (see Weisz and Zaki, 2017 for a review of this literature). The malleability training reinforced the malleability of empathy message by relying on two earlier approaches: qualitative and quantitative evidence. That is, this training relied on narratives of personal transformation – stories emphasizing the malleability of empathy – and quantitative research in psychology that argues that empathy is malleable and that people can become more prosocial over time. This focus on personal growth was reinforced via narratives and quantitative evidence. The malleability training also concludes by reinforcing the main message of this treatment: "Qualitative and quantitative evidence backs the idea that empathy is not fixed but is malleable. It is a skill that can be developed." 14

Joint Utilitarian and Malleability Treatment.— Our third treatment arm received both utilitarian and malleability treatments together. This group was allocated the training that emphasized both the utility and malleability of empathy. Like our stand-alone treatments, this group received narrative accounts and quantitative evidence arguing that empathy is both beneficial for them and malleable. This training concludes by reinforcing the main message of this treatment: "Qualitative and quantitative evidence backs the idea that empathy is good for you. It is not just the right thing to do but also the most sensible thing to do for your performance. Qualitative and quantitative evidence also backs the idea that empathy is not fixed but malleable. It is a skill that can be developed." 15

Placebo.— Finally, our control group received a placebo training unrelated to the utility or malleability of empathy. They received a macroeconomics lecture taught in the economics undergraduate program at the Lahore School of Economics. The training lecture that this placebo group underwent covered basic macroeconomic facts and concepts that include definitions and discussion of Gross Domestic Product, Gross National Product,

¹⁴ The questions posed in the structured discussion that followed the training are presented in Appendix A2, while the complete transcript of the video training is presented in Table B4 of Appendix B.

¹⁵ The complete transcript for the joint utilitarian and malleability treatment is presented in Table B5 of Appendix B. The questions for the structured discussion are identical to those in the earlier treatments.

Purchasing Power Parity and macroeconomic identities. All lectures, including the placebo, were delivered by the same person and every lecture ended with participants writing a 500-word essay summarizing key points of the lecture.

COVID-19 and Consequences for Our Design.— At the Academy, training took place in September and officers typically reside at the Academy for the entire period of the training. However, the cohort we studied was instructed to remain in their home cities due to the COVID-19 pandemic. The training, therefore, took place online. The Academy has strict training protocols that do not allow for random assignment by experimenters on this "elite group" of public officials. However, these procedures were valid only for on-site training; therefore, the unusual circumstances arising due to the COVID-19 pandemic provided us an opportunity to randomly assign training lectures to them at the individual level. The combination of the Academy's express instructions that the participants may not share or discuss our soft-skills workshop material with their peers, the geographical dispersion of the officers due to the pandemic at the time of the training, and the non-shareability of the link likely reduced treatment contamination. Although, it should be noted it would only mean that our estimates are underestimated.

Training Reinforcement. —We reinforced our training with video lectures by the author, identical, additional structured discussions held within the treatment arm, writing assignments and presentation of key lessons of the training. In particular, the ministers wrote two 500-word essays. One essay summarizing every chapter of their assigned book, and the second involved how the materials would apply to their career. The essays were graded and rated in a competitive manner. Winners received monetary vouchers and peer recognition via commemorative shields, a presentation, and a discussion of their essays. Finally, the deputy ministers in each treatment group also participated in a zoom session to present, discuss the lessons and applications of their assigned book in a structured discussion.

II. Data and Empirical Strategy

A. The Data

The sample consists of all 213 deputy ministers entering service in a single year. ¹⁶ These deputy ministers or junior ministers are called "Assistant Commissioners" and are

-

¹⁶ The year is anonymized on request of the Academy citing political concerns.

responsible for implementation of all administrative policies for providing water access to citizens, orphanage and school constructions, and designing and implementing social policies in particular. They also have magisterial powers in the capacity of sub-divisional magistrate (SDM) to settle disputes. They are responsible for running day-to-day bureaucratic operations of the government secretariats and directorates of the Cabinet Ministers and advice the ministers and their "secretaries" on policy relevant matters. The outcome variable data on behavioral games was collected during a Zoom call with everyone under supervision of the Academy in a live session. All the officers participated in 12 behavioral games during the 2-hour soft skills workshop. Since we could not directly give cash to the ministers, and due to the fact the ministers are likely to be very wealthy, the games were incentivized by giving the ministers gift vouchers of about USD 100-150 at a luxury departmental store (that our focus group revealed they shop at). The administrative data on individual policy makers' characteristics was obtained from the administrative records of the Academy, which we used in our balance test on individual characteristics and as control variables in our regressions. The pre-treatment blood donations were obtained via a baseline survey, while the written, interview and psychological assessment scores of the participants were obtained from the Federal Public Service Commission (FPSC) of Pakistan that oversees and organizes these assessments.17 The outcomes on blood donations from the field were obtained from a prominent blood bank; we worked closely with volunteers requesting blood donations at the bank.

Each April of every year, before the federal budget for the next fiscal year is announced, the ministers participate in a "spending review" where they write to the Federal Ministry of Finance for budget allocation for policies they want to focus on the following year. A typical "notification" by the ministry of finance for this annual budgetary request is reported in Appendix A3. These data on policy recommendation and budgetary requests are obtained from the Finance Ministry of Pakistan and are independent from the Academy or the experimenter.

Outcome Variables.— Our first suit of measurements assesses altruism. The first outcome variable is the standard measure of altruism, i.e., response of participants in a "dictator" game. Pioneered by Kahneman et al. (1986), the decision of the "dictator" to

¹⁷ The FPSC is a statutory body of the Government of Pakistan, constituted in 1947. It obtains its jurisdiction from the Constitution of Pakistan and its responsibilities include recruiting elite policy advisors and administering their entry examinations and assessments.

voluntarily donate money without clear benefit is widely regarded as a prominent measure for altruism and applied in many studies in economics and psychology (see Engel, 2011 for a review of this literature). 18 We consider the decision of the dictator as our first measure of altruism and our choice is motivated by the game holding in many real world settings of altruistic behavior (Henrich et al., 2005; Levitt and List, 2007; Kosse et al., 2020). 19 Our setting of implementing the dictator game is also interesting since instead of playing these games with students that have self-selected for the experiment, we administer these games with deputy ministers, complementing the important new work that moves beyond student populations (see e.g. Cappelen et al., 2015). The second outcome variable is another variant of the dictator game – the charity game (Bettinger and Slonim, 2006). Participants are given the option to donate money to UNICEF to buy an effective measles vaccine and were provided information that this vaccination is likely to save lives. However, the money could only be sent at the expense of forgoing some money for themselves. This is similar to many studies that combine the standard dictator game with this variant of a charitable donation decision to assess whether results hold in both instances (see, e.g., Sutter et al., 2019). The outcome variables of behavioral games are normalized between 0 and 1 to make comparisons across games easier. In Appendix B, we also present results for outcome variables standardized to mean zero and standard deviation one. Later in subsection H, we show the results by combining these two variables as a composite index of Altruism based on the Average Effect Size (AES) approach of Kling et al., 2004.

Our third suite of measurements assesses prosociality in the field. In collaboration with a volunteer group working for a prominent blood bank in Lahore, we designed and randomized the transcript for volunteers making the telephone calls on behalf of the blood bank to all deputy ministers with an urgent, truthful request to donate blood.²⁰ We measure outcomes for the public servants agreeing to donate blood as well as those actually agreeing to set up a definite appointment to donate blood at the blood bank. The phone calls requesting blood donations took place about two months following the roll-out of our training lectures and submission of the summary. Using a unique dataset from a COVID-19 survey with the Academy, we also utilize information on the actual blood group of these deputy ministers and

-

¹⁸ Specifically, the dictator game is a variant of the ultimatum game where strategic concerns are absent as the proposer simply states what the split will be and there is no veto power to affect the proposal on part of the recipient (Güth et al., 1982).

recipient (<u>Güth et al., 1982</u>).

19 Although <u>Henrich et al. (2005)</u> note that "context matters" and that there is large variation in the exact degree of altruism demonstrated that depends on the prevalent social norms in the society.

²⁰ The shortage of blood meant that this was truthful information since all blood types were urgently needed because there was a steep fall in blood donations following the COVID-19 pandemic. According to one of the volunteers making the calls: "the blood banks were practically empty".

randomly assign participants in each treatment arm to a group where we urgently request their exact blood type, while the remaining individuals within each treatment arm are randomly assigned an urgent generic request for blood donation but without explicit mention of the blood type of the deputy ministers.²¹ Besides donation of blood, we also measure donation of time. Two regular syndicate field trips took place about four months following the training. In the first field trip the policy maker must choose between attending a lecture by a senior bureaucrat or visiting an orphanage. In the second trip, about 6 months following the treatment, the deputy minister must choose between volunteering at impoverished schools at a selected government network of schools or attending a lecture by a senior bureaucrat. The Academy also shared this data, which we leverage as field-based measures of altruism or prosociality. In our average effect size analysis, we combine blood donations, orphanage visits, volunteering in impoverished schools as the field index of altruism. Other measures include their choice of a book on empathy in a book lottery elicited at the end of the two-hour soft-skills workshop, the language of social cohesion in social media, and their grades on soft-skills and teamwork assessments. The empathy book is Mindsight: Transform Your Brain with the New Science of Empathy by Daniel J. Siegel. It is a popular cognitive psychology book with over 1,500 google scholar citations since its publication in 2010 and suggests ways to cultivate empathy. The soft-skills workshop tests on material related to skills associated with empathy and perspective-taking, including negotiations, leadership, teamwork and cooperation. The teamwork workshop is scored by a panel of senior bureaucrats, policy makers and academics and involves policy responses within a team. For instance, consider the sample scenario question, posed to the deputy ministers: "The Prime Minister wants you to devote more resources to his security detail, while the Chief Minister wants you to aid in the flood relief efforts. How would you organize your team? What decisions will you take? Please detail the exact steps." (FPSC, 2021).

Finally, we measure policy decisions of deputy ministers in their official advisory capacities. Letters addressed to the Finance ministry recommending funding for social policies (orphanage and school renovations). These funding recommendations sent to the finance ministry have a reputational element, real world public budgetary constraints and deputy ministers are typically charged with implementing the policies they recommend.

²¹ Specifically, in the first group, a request is made to the deputy ministers that their blood type is urgently needed, for instance, "Blood for group O positive is urgently needed at the blood bank" (where the minister had O positive blood type), while the second group is requested to donate blood but without mention of the exact blood type of the bureaucrat, i.e., a generic request that "blood is urgently needed at the blood bank" is made.

Later, we combine these policy measurements, i.e., letters sent and funding advised to the finance ministry, into an index of "Policy Outcomes" in subsection H.

Explanatory Variables.— Our main treatment variables are dummies for the three treatments. U_i and M_i are dummies that switch on if an individual deputy minister is assigned to the stand-alone utilitarian, stand-alone malleability and UM_i joint utilitarian and malleability treatment arms, respectively. We add as control variables all the individual characteristics available from administrative data. These individual level control variables are as follows: written, mathematics, psychological and interview assessment scores in entry examination, income before joining the service, age, years of education and dummies for gender, birth in political capitals, asset ownership, foreign visits and occupational or professional designation.

B. Attrition

Since the workshop was compulsory for the entire cohort implied that we had 100% take-up of our treatments. There was, nevertheless, some attrition in recording our blood donations outcome variable in the field. That is, when the blood bank called the deputy ministers requesting blood donation, some did not pick up the phone or refused to give an answer. Roughly 95% of participants gave definite responses to both the blood donation requests and setting up a definite appointment with the blood bank. We do, however, show that, even with this small dropout rate, there is no evidence for differential attrition for both agreeing to donate blood or setting up a definite appointment for the blood donation (these results are reported in Table B6 of Appendix B).

C. Estimation Strategy

The impact of the two stand-alone utilitarian and malleability training and the joint training can be evaluated by comparing outcomes across groups in a simple regression framework. For each individual-level outcome, the estimation equation is:

$$Y_{i} = \alpha + \beta U_{i} + \gamma M_{i} + \delta U M_{i} + X_{i} \mu + \epsilon_{i}$$
 (1)

_

²² Most "non-respondents" requested the blood bank to call them back but never picked up the phone again. We report the most conservative estimates excluding these public officials although coding these individuals as "no" increases the sample size and precision of our estimates.

where Y_i is respective outcome for deputy minister i, U_i is a dummy equal to one if the deputy minister is assigned to the stand-alone utilitarian empathy treatment arm; M_i is a dummy variable equal to one if the deputy minister is assigned to the stand-alone malleability empathy treatment arm; UM_i is a dummy variable equal to one if the deputy minister is assigned to the joint utilitarian and malleability treatment arm; X_i is a vector of individual-level controls. We cluster standard errors at the individual level since that is our level of randomization. In equation (1), β measures the effect of stand-alone utilitarian treatment; γ the effect of stand-alone malleability treatment; and δ the effect of the joint treatment.

In all tables that follow, we present estimates of equation (1) for a series of outcomes. At the bottom of each panel, we show the mean of dependent variable for the placebo group, and we present p-values for tests of the hypothesis that the effect of the joint treatment is equal to either of the two stand-alone treatments, or equal to the sum of the two stand-alone treatments (i.e we test for $\beta = \gamma$, $\gamma = \delta$ and $\delta = \beta + \gamma$). We report ordinary least squares (OLS) estimations. The results are qualitatively unchanged with probit or logit estimations for binary outcomes. The results are also unchanged when we add a large number of individual level controls (these include scores on pretreatment written, interview, mathematics and psychological assessment scores, asset ownership, income, age, years of education and dummies for foreign visits, gender, birth in political capitals and professional designation).

III. Results

A. Results from Dictator Games

Columns (1) and (2) of Table 2 present the estimated effects of our three treatments relative to the placebo group in the classic dictator game. We find that only the stand-alone utilitarian treatment increases altruism. Since we have normalized the outcome variable to be between 0 and 1, we can infer that the utilitarian treatment increases altruism by about 6 percentage points. This is equivalent to a 12% increase over the placebo mean. The coefficient estimates are similar with no controls and a large number of individual level characteristics added in the regression. Likewise, in Table 2, we also report results of a variant of the dictator game when donations to UNICEF charity are solicited instead of

donations to strangers as in the previous standard dictator game. The effects are even larger and reported in columns (3) and (4) of Table 2: utilitarian treatment is associated with a 20 percentage point increase in altruism scores, or a 33% increase over the placebo mean. Equivalently, the utilitarian treatment increases altruism in dictator and charity games by about 0.3 to 0.5 standard deviation relative to the placebo group. These results are reported in Table B7 of Appendix B where we standardized the outcome variables to mean zero and standard deviation one. For comparison, the effect sizes of our utilitarian training intervention (video lecture, summary and book receipt) are about as large as the effect found from a year-long mentoring program aimed at enhancing "other-regarding behavior" in 7–9 year olds in Germany (Kosse et al., 2020).

Next, we investigate if the deputy ministers assigned our treatment want to learn more about empathy. In a revealed preference setting we offer to send one of two books—by post—to each deputy minister at the end of the workshop. The first book is on empathy (Mindsight: Transform Your Brain with the New Science of Empathy by Daniel J. Siegel) and the other is a placebo book on statistics (Mastering 'Metrics by Joshua Angrist and Jörn-Steffen Pischke). More specifically, the deputy ministers chose a high versus low probability of receiving one of the two books. Following the book choice, we randomly assigned the two books based on that probability. Here we discuss the impact of our training on the choice of empathy book relative to the statistics book. In the next section on mechanisms, we present evidence on how the met demand for the empathy book explains our results. Figure 1 and Table 3 (Columns 1 and 2) present these results across our randomly assigned groups. We find the group allocated the stand-alone utilitarian treatment is about 20 percentage points more likely to choose the book on empathy relative to the placebo group about a 50% increase over the placebo mean. This suggests that our training induced the utilitarian group to not only respond differentially in dictator games but also become more curious to learn more about empathy.

These results are corroborated by evaluation of a regular soft-skills assessment organized by the Academy at the end of the training program. This includes policy scenario assessments related to negotiations, leadership, teamwork, and cooperation in public policy making. In Table 3 (columns 3 and 4), we observe that the group that received the utilitarian treatment scores about 10 percentage points higher than the placebo group, roughly a 20% increase over the placebo mean. Taken together, the results from Table 3 indicate that our

treatment not only increased the demand to learn more about soft skills via actual book choice but also likely affected effort to learn these skills as revealed through higher scores in the regular soft skills assessment.

The question remains, however, whether the results of the dictator games and revealed preference measures map well into real-world altruistic behavior. Both Henrich et al. (2005) and List and Levitt (2007) have noted that several reasons, from culture and environment to self-selection of experimental subjects, make fraught the exercise of extrapolating altruism in behavioral games to real-world behavior. In the next subsection, we provide evidence of empathetic behavior from the field.

B. Results from the Field: Blood Donations and Orphanage Visits

We leverage unique information on blood groups of the deputy ministers and randomized phone calls to provide results from the field. In collaboration with a prominent blood bank, we randomized the phone calls to the deputy ministers so that half of them (106 participants) were randomly told that their particular blood group was in urgent need, while the other half (107 participants) were just made an urgent request to donate blood but without any mention that their exact blood group was needed. That is, the first group gets the call "O Positive blood is urgently needed" (where the deputy minister had the O Positive blood group), whereas the second group gets a generic request that "Blood is urgently needed". These requests for blood donations were made 1.5 months after the training.

The first two columns of Table 4 report the results on agreement to donate blood, while the latter two columns report results on responses on setting up a definite appointment to donate blood at the bank. The estimates presented in Columns (1) and (3) reveal a large effect of the utilitarian treatment: the stand-alone utilitarian group is about 25 percentage points more likely to both agree to donate blood and set up a definite appointment with the blood bank relative to the group that received the placebo training. This is a substantial effect and equivalent to about 80% increase over the placebo mean. These results are also reported as a bar chart in Figure 2: the group assigned stand-alone utilitarian treatment has about 25 percentage points higher blood donations relative to the placebo group on both blood donation variables (Figure 2, Panel A and B). This strongly suggests that results from behavioral games map well to real-life altruistic behavior in the field. Only the stand-alone

utilitarian treatment has a qualitatively and statistically different effect on blood donations relative to placebo group, consistent with the results from dictator games and empathy book choice. However, this doubling of blood donations for the group assigned the utilitarian treatment masks important heterogeneity among those that were randomized into the group that were requested that their exact blood group was in need, relative to those that were made a generic request to donate blood. Columns (2) and (4) of Table 4 report estimates on the interaction terms of the three treatments with the randomly assigned status of the blood bank requesting the minister's actual blood type for both blood donation variables. Remarkably, the effect of blood donations seems to be *entirely* explained by the utilitarian group when the blood bank requested that their exact blood type was needed.

These results can be observed most clearly in Figure 3: we observe that the blood donations more than doubled for the utilitarian group when their matching blood type was requested (left panel). We, nevertheless, do not find any significant difference in blood donations between utilitarian and placebo groups when the generic requests for blood donations were made (right panel). The deputy ministers who were assigned the utilitarian treatment are only willing to donate blood if their exact blood group is requested. These results indicate that utilitarian deputy ministers are only likely to act altruistically when they believe that their blood is likely to be effectively utilized. The deputy ministers seem to be acting as "effective altruists" (Singer, 2015; MacAskill, 2019).

Additional evidence corroborates the view that the utilitarian group displays greater altruism in the field. We obtained data from the Academy on their regular "syndicate field trips" that they undertook about four and six months following the treatment. The deputy ministers are given the option by the Academy to either visit a prominent orphanage (*Dar-ul-Aman*) or attend lectures on a specific government program from a "veteran" policy official. These data are collected separately from the research team and unlikely to be affected by experimenter demand. Consistent with the results on blood donations, we find that the group assigned the stand-alone utilitarian treatment is about 20 percentage points more likely to make field visits to the orphanage relative to attending the lecture from the policy official (Table 4, Column 5). This is equivalent to about an 80% increase over the placebo mean. These results are corroborated with a second field trip six months after the treatment and two months after the orphanage visits: the deputy ministers have the choice between volunteering to teach for a week in any impoverished government school that falls

under the Progressive Education Network (PEN) or once again choose to attend a lecture on government programs from a senior public official. We also find that the group assigned the stand-alone utilitarian treatment is about 20 percentage points more likely to volunteer at impoverished schools. Substantively, the results on "syndicate field trips" are interesting for two key reasons: (1) the field visits and volunteering at impoverished schools took place at the end of January, that is, about four and six months after our trainings, and (2) these data come directly from the Academy and are part of their regular training curriculum, providing an external corroboration of our results.

C. Impact on Perceived Importance of Emotional Intelligence and Teamwork

Since deputy ministers undertake different job designations and act as key advisors to top public officials, we assess antecedent metrics of behavioral change in two ways. First, we assess their own perceived importance of Emotional Intelligence in policy making. Second, we leverage a teamwork policy simulation assessment that is used to gauge their performance as deputy ministers. We also have available a placebo outcome—assessment of quantitative ability—that took place adjacent to the teamwork assessment. We use these outcomes to investigate the impact of our treatment on perceived importance of Emotional Intelligence, regular teamwork and quantitative assessments of deputy ministers. These took place six months following the intervention. In the first case, deputy ministers were asked to rate the importance of Emotional Intelligence in policy making. Columns 1 and 2 of Table 5 report these results with and without controls. We find that the stand-alone utilitarian treatment individuals give a 0.8 standard deviation higher rating to importance of emotional intelligence in policy making. This is equivalent to a one-point increase on a 5-point scale and suggests that our training had a large and potentially long-run impact on attitudes of the policy makers with regard to the importance of soft skills in policy making.

Our results on skills pertaining to effective teamwork are also likely to hold in the field. Deming and Weidmann (2021) have shown in important new work that teamwork is a key soft skill. We utilized a graded one day-long teamwork workshop involving policy scenarios simulating, for instance, a potential national emergency and how the deputy minister will organize her team. During the simulation, deputy ministers are assessed by a

panel of experts. In this teamwork workshop, ministers are assigned to groups of four subordinates and given concrete scenarios. A typical scenario question is as follows:

"The Prime Minister wants you to devote more resources to his security detail, while the Chief Minister wants you to aid in the flood relief efforts. How would you organize your team? What decisions will you take? Please detail the exact steps?" (FSPC, 2021).

The responses are scored by a panel of experts including former top officials (former supreme court judges, prominent academics, former senior deputy ministers) and the assessment is high-stakes since it determines their promotion and transfers. Columns (3) and (4) of Table 5 present these results: we observe that stand-alone utilitarian groups have about 0.6 standard deviation higher scores in their teamwork policy assessments relative to the placebo group, while we find no evidence of malleability treatment impacting teamwork assessment. Reassuringly, we also find no effect of our treatments on scores of regular quantitative assessment that also took place around the same time. This serves as an important placebo check since nothing in our treatment emphasized quantitative skills.²³ These results strongly suggest that the utilitarian treatment has a real impact on soft skills even after six months following the treatment.

D. Impact on Policy

Having examined the antecedent metrics of behavioral change, we next provide evidence of change in actual policy decisions amid the ministers' official duties. We examine the direct impact of training benefits of empathy on policy. About twelve months after the training, in September 2021 we observed deputy ministers' actual policy decisions on social programs: letters written to the finance ministry for funding recommendations to school and orphanage renovations. These funding recommendations for social policies are high-stakes since they are sent to the Finance Ministry of Pakistan, have reputational and administrative

²³ The quantitative assessment is also called a research methods assessment and was recently introduced in 2017. This tests policy makers in basic hypothesis testing and simple regression framework with applications to policy questions.

elements as deputy ministers sign it with their name and designation, and are charged with implementing the policies they recommend. Using data from the Finance Ministry of Pakistan on these policy recommendations of the deputy ministers, we ascertain both their choice of policy and amount of funds recommended. This can be viewed as both an extensive and intensive margin measurement of the policy decision.

The effects of our training are reported in Table 6. Consistent with our earlier results, we find no effect of training the malleability of empathy on policy, while a large effect of utilitarian training is observed on policy decisions of the ministers. Columns (1) and (3) of Table 6 report that deputy ministers trained in the benefits of empathy are about twice as likely to send funding recommendation letters for orphanage and school renovations relative to the placebo group. They are also more likely to recommend 4 to 9-fold larger funds for these social policies (Columns 2 and 4 of Table 6). These results indicate that training the benefits of empathy can impact policy-making even after one year. Training shaped how ministers performed their official duties. When faced with policy choices having real reputational costs, implementation challenges and public budgetary constraints, treated policymakers in a school of thought associated with effective altruism are more likely to choose and fund social policies.

E. Impact on Social Media Feeds

A country's thought leaders can promulgate ideas via social media (Alatas et al., 2019). Ingroup language of "us versus them" and "we versus I" are key determinants of social cohesion and the use of such language is said to be highly transmissible (see e.g. the classic study by Maass et al. (1989)). In this subsection, we examine the impacts of our treatments on use of language in social media. Using the full name and photos of deputy ministers, we were able to match 98 of them to their social media feeds, importantly, prior to the onset of the training program.²⁴ The ministers are evenly spread across our treatment groups with 20 in utilitarian, 30 in malleability, 20 in joint and 28 in the placebo group. Broadly, we find that language indicating social cohesion increases in the utilitarian group, while we observe no impact of malleability or joint treatments on language pertaining to social cohesion. In particular, we find that our utilitarian treatment impacted the use of "we"

These are deputy minister's feeds from Facebook, which is the most prominent social media platform in Pakistan

relative to "I" and "us" relative to "them". Figure 4 reports these results. We find that the group assigned the utilitarian treatment is twice as likely to use "we" relative to "I" and more than twice as likely to use "us" versus "them" in their post-treatment social media posts.

In Table B10 of Appendix B, we also present these results in regression-table-form with controls and standardized to mean zero standard deviation of one. Considering the sample size, the results are unsurprisingly imprecise but we find largely consistent evidence: the utilitarian treated group increases the use of "we versus I" by about half a deviation and use of "us versus them" by about a full standard deviation. These results are suggestive of a change in the use of language associated with social cohesion for our stand-alone utilitarian treated group. That is, the individuals assigned the stand-alone utilitarian treatment not only increase their altruistic behavior by being more likely to donate blood, volunteer, visit orphanages and recommend social policies but also use language that displays higher regard towards others on their social media feeds months after our intervention.

F. Behavioral Evidence of Perspective-Taking

The results so far show training policy makers in the benefits of empathy increases altruism, teamwork, perceived importance of emotional intelligence and field outcomes related to successful mentalizing relevant to thinking of others. Here, we show that the impacts of training effective altruism extend to measurements traditionally utilized in laboratory settings to proxy for soft-skills. Table 7 presents estimates of the impact of our treatment in cooperation, coordination and theory of mind (Sutter et al., 2019). In the cooperation game, a decision maker must decide how much of an endowment to transfer to the other participant. The transferred quantity will be doubled and the other participant will receive this doubled quantity. What is not transferred remains in the decision maker's possession and is not doubled. At the same time, the other participant simultaneously makes the same decisions. This game is intended to reflect real-world situations where people must cooperate to achieve higher joint surplus.

In the coordination game, the person chooses between two options. If the decision maker and the other participant both choose one of the options, they will both receive higher joint surplus, which is split equally. However, there is an incentive to deviate, which is also the safe option that guarantees a non-zero outcome for the decision maker. This game is

intended to reflect real-world situations where people must coordinate in teams. Several studies suggest related games map well into behavior in real-world teams (<u>Grossman and Baldassarri, 2012</u>; <u>Barr and Serneels, 2009</u>).

In Table 7 Columns (1) and (2), we observe individuals receiving the stand-alone utilitarian treatment perform better in the cooperative decision-making behavioral game. Specifically, they score 14 percentage points higher in this game than the placebo group. Likewise, in Columns (3) and (4), we find that these public officials also perform better in the coordination game: the group receiving stand-alone utilitarian treatment have about 7 percentage points higher scores in the Nash equilibrium coordination game. Equivalently, the deputy ministers assigned the utilitarian treatment arm score 0.4 of a standard deviation higher in decision-making and coordination.²⁵ Importantly, this suggests that cooperation and coordination, rather than simply redistributive preferences, drive the behavioral changes. This is relevant since high-skilled, "cognitive" occupations are increasingly valuing soft skills surrounding teamwork to enhance productivity (Deming, 2017).

Human interaction also requires a capacity that psychologists call theory of mind—the ability to attribute mental states to others based on their behavior, or more colloquially to "put oneself into another's shoes". This is why in the next game, we estimate the decision maker's theory of mind with the guessing game. In this game, each decision maker in a group submits a number between 0 and 100. The average of the numbers, divided in half, is the target number. The decision maker whose guess is closest to the target number wins (Nagel, 1995). This is intuitively similar to a rock-paper-scissors game where players must mentalize and predict other's actions.

The results of the guessing decision-making game are reported in Columns (5) and (6) of Table 7. We find that utilitarian treatment raises the probability of being the most accurate guesser by about 10 percentage points. That is, 20% of those in the utilitarian treatment won the guessing game, which is significantly higher than about 12% in the malleability and joint treatment, and much higher than the 9% in the placebo treatment.²⁶ This suggests our treatment was successful in increasing altruism through the theory of mind. These results are

²⁵ The standardized equivalent to Table 7 where dependent variables are standardized to mean zero and standard deviation 1 can be found in Table B8 of Appendix B.

²⁶ 9% is the mean dependent variable in Columns 5 and 6. Adding the coefficient on the utilitarian treatment yields 20%. Adding the other treatment coefficients with the placebo yields 12%.

also consistent with successful mentalizing as in the case of increased blood donations when the decision makers were requested their exact blood type.

Honest public officials are also likely important for effective governance. Taking a long view, effective altruists who mentalize the consequences of good governance may become more honest as well. The final game measures lying: each player rolls a 6-sided dice and is asked to report the outcome of the roll, but the player who reports a higher outcome also receives a higher payoff. There is an incentive to lie rather than truthfully revealing the die roll. That is, the public officials have the option of winning dishonestly by misreporting (see Fischbacher, et al., 2013; Hanna and Wang, 2017; Gneezy et al., 2018; Barfort et al. 2019). Figure 5 presents the results of the lying game. We find, remarkably, that the utilitarian group is significantly less likely to lie in the dice game relative to the placebo group. Interestingly, the stand-alone utilitarian group average is extremely close to 3.5 which is what would be obtained if everyone honestly revealed their truthful die-roll.²⁷

While we hypothesize that successful mentalizing of others plays a key role for our results on effective altruism, we investigate and rule out alternative channels such as redistributive preferences or competitiveness. Namely, the results indicate altruism, not just fairness; effective altruism, not just altruism; and learning, not just priming or experimenter demand. For instance, the utilitarian treated group may have become more competitive, donating blood as a way to compete with their peers. This would be consistent with the fact that the utilitarian training lecture emphasized that showing empathy is a utility maximizing response. If that were the case, we should see blood donations increasing regardless of their explicit blood type being requested. Alternatively, one could reason that the utilitarian treatment made the public officials more redistributive, or patient, or trusting and this is what explains the result in altruism games and blood donations in the field. Nevertheless, we do not find much evidence of this in the other behavioral games that the deputy ministers played. Table 8 reports these results.²⁸ We find no effect of any of our treatments on competitiveness, patience, perseverance, redistribution, risk and trust games (Berg et al., 1995; Fisman et al., 2007; Bartling and Fischbacher, 2012; Dohmen et al., 2018; Bašić et al., 2020; Falk et al., 2020).

²⁷ The results on honesty are also consistent with a mechanism of effective altruism, where the utilitarian group may be asking if being honest is best for the society? (Alger and Weibull, 2013).

²⁸ The null results are essentially identical if we standardize the dependent variable instead of normalizing it. See Table B9 in Appendix B for these results.

This exploratory analysis of mechanisms is also summarized in Figure 6, where we depict the estimated standardized (mean zero standard deviation one) stand-alone utilitarian treatment effects and 95 percent confidence intervals on coordination, cooperation, honesty, guessing, competitiveness, patience, perseverance, redistribution, risk aversion and trust games. The thing that stands out in this picture is that coordination, perspective-taking and honesty are likely to be a common mechanism responsible for the treatment effects we estimate, while changes in patience, perseverance, redistribution, risk preferences or trust are unlikely to be driving the results. The results, therefore, paint a consistent picture that treated deputy ministers are likely "effective altruists". They are not only more likely to donate blood when it is most likely to be effectively utilized but also have improved theory of mind, better coordination and cooperation all consistent with increased empathy.

G. Why Malleability Treatment May Have Had Null Effects

The framework of self-image models from Benabou and Tirole (2011) puts the utilitarian and malleability treatment in contrast. A typical model states that: $U(a) = (v + y)a + \mu E(x \mid a)$, where v is prosocial identity, y is extrinsic payoffs, and $E(x \mid a)$ the perception of prosocial identity. The first term captures intrinsic motivation, e.g., hardwired altruism. The utilitarian treatment trains altruism, so it may increase the intrinsic motivation to act prosocially. The other motive that can trigger prosocial behaviors is extrinsic motivation. The malleability training is likely to break the updating of perceptions of prosocial identity because prosocial identity is malleable. On net, the utility from acting prosocially can decline. Indeed, in Appendix Table B11, we find that deputy ministers trained with malleability of the self decrease their rating on the importance of prosocial traits. Deputy ministers trained with both utilitarian and malleability treatments are unaffected, perhaps in part because the utilitarian treatment emphasized private benefits of empathy, i.e., y.

This framework suggests that when both utilitarian and malleability treatments are implemented jointly, people may have greater incentive to become empathetic because of the benefits of empathy, but they may *also* reduce the value of being empathetic on any given decision since the decision does not affect perceptions of prosocial identity. We interpret this as a reduction of μ parameter within the self-image framework, that is the deputy ministers are putting less weight on updating perceptions upon taking actions. As a result, the joint

treatment may have qualitatively different effects than would be suggested by a reduced form analysis of the two treatments considered separately.

H. Average Effect Size

Figure 7 summarizes our main results using the Average Effect Size (AES) approach following Kling et al., 2004 and Kremer et al., 2009. The table-form representation of the results are reported as Table B12 in Appendix B. The AES averages the normalized effects obtained from a seemingly unrelated regression in which each dependent variable is an index of several variables. Normalization is based on the placebo group. From Figure 7, we observe that training in the benefits of empathy increases altruism (95% of standard deviation), perspective-taking (48%), and donations of time and blood (53%), which we together interpret as the treatment increasing effective altruism. Policy assessments (72%) and policy choices are also impacted. Most notability, we observe large effects on policy. The utilitarian treatment yields a substantial increase in 175% of a standard deviation on actual policy outcomes, observed 12 months after the treatment.

To put these results in perspective, social-emotional training interventions in children have found 28% standard deviation effects on perspective-taking (Alan et al., 2021) or 20% standard deviation effects on altruism (Falk et al., 2020). Adults who undertake the Hajj increase 20% standard deviation in self-reported religiosity (Kremer et al., 2009). This suggests training effective altruism and structured discussion around a book can be an inexpensive and scalable program to increase empathy. Perspective-taking has been shown to be associated with lower social aggression, greater cooperation and deliberation, i.e. weighing the utilitarian costs and benefits of an action before engaging in the act (Batson, 1997; Galinsky and Moskowitz, 2000; Galinsky and Ku, 2004). These abilities, in turn, are connected with increasing welfare in various contexts (Blattman et al., 2017; Heller et al., 2017; Alan and Ertac, 2018).

²⁹ Altruism average effect size is computed from combining standard dictator and charity games. Perspective-taking outcome games combine guessing, coordination and cooperation games. The field outcome is an index that combines blood donations and orphanage visits, while policy assessments combine soft-skills and teamwork course assessments. Finally, actual policy outcomes combine both letters sent and funds requested from the finance ministry.

IV. Causal Mediation Analysis

In this subsection, we present causal mediation analysis that explains one mechanism that may be driving our results. The experimental set-up — randomization of training re-randomization treatments and of empathy books via simplified Becker-Degroot-Marschak lottery — provides a design-based opportunity to test if individuals choosing to learn about empathy (and being randomly allowed to do so) is a mechanism that explains the persistent effects. Two exogenous "instruments" in sequential interaction allow us to assess the role of ministers' prolonged learning about empathy. The assignment of the book was accompanied with writing assignments and lecture videos from the original author. The writing assignments were inspired by theory and empirical evidence on the efficacy of social-emotional learning. Deputy ministers were assigned to write two essays. The first essay was to summarize every chapter of their assigned book, while the second essay involved discussing how the materials would apply to their career. The essays were graded and rated in a competitive manner. Writers of the top essays were again given monetary vouchers and received peer recognition by their colleagues (via commemorative shields, a presentation and discussion of their essays in a workshop within the treatment arm). Deputy ministers also participated in a zoom session to present and discuss the lessons and applications of their assigned book in a structured setting.

From Table 9, we observe that the effect of training in the utility of empathy is almost exclusively driven by the mediating channel of deputy ministers being assigned and hence receiving the prolonged empathy book treatment. We interpret these results as the Utilitarian training increasing the demand to learn more about empathy, which in turn impacts high-stakes policymaking via the mediating channel of this increased demand to learn about empathy.³⁰ These results also highlight that the book assignment alone does not explain our results. That is, we do not observe the malleability and joint treatments, or the placebo groups being affected by the empathy book: the effect of empathy book is only turned on for the Utilitarian treated group.

V. Robustness

Balance. — Earlier, we observed that the sample is balanced across a host of individual characteristics: income, age, years of education, gender, birth in political capitals,

³⁰ Notably, the interaction of the book with training in the malleability of empathy seems to be negative, which is consistent with the malleability training reducing the value of being empathetic.

asset ownership, foreign visits. It is important to emphasize that the large effects we observe are also unlikely to result from lack of balance in altruism or some ability of the deputy ministers. The rich set of outcome variables data gives us access to several pre-treatment outcomes including proxies for baseline altruism. For instance, baseline blood donations are balanced across the treatments, so are psychological, written, mathematics and interview assessment scores — all indicating that the candidates are balanced in underlying ability. It is important to note the balance on scores on psychological assessments that explicitly attempts to screen deputy ministers with low levels of prosociality and balance on baseline blood donations.

Sample Size and Statistical Power. — The focus on deputy ministers that make high-impact policy decisions allows us to study an elite group of high-stakes decision-makers who can potentially impact long-run economic development. Nevertheless, the selective nature of these decision-makers indicates that they are by design few in number. Therefore, our sample is limited to about 200 deputy ministers, which raises concerns about lack of statistical power. Nevertheless, even with 200 individuals, our evidence complements several classical experimental studies with less statistical power. For instance, the Abecedarian Program (n = 111), the Perry Preschool Program (n = 123), and the Jamaican Study (n = 129) (Muennig et al., 2011; Heckman and Karapakula, 2019; Grantham-McGregor et al., 1991; Gertler et al., 2014). Our power calculation with statistical power 80% and significance level 5% reveals that even with our sample, the individual level randomization allows us to detect a minimum detectable effect equivalent to a change of 0.27 standard deviations. Fortunately, our documented effect sizes are about twice as large as this, providing us sufficient power to detect the effects with our sample (see for instance the standardized results of dictator and charity games in Table B7 of Appendix B). Still, <u>Imbens and Rubin (2015)</u> recommend — in small sample randomized trials — to conduct randomization inference where the econometrician scrambles the data, reassigning treatments and comparing the distribution of placebo estimates with the true estimate from the experiment. We report in Table B13 of Appendix B the corresponding p-values with 1000 iterations of this process.³¹ Even though the p-values slightly increase, the treatment effects are still statistically significant at conventional levels. These results strongly suggest that idiosyncratic small sample bias is unlikely to explain our results.

³¹ritest in Stata is implemented to compute p-values corresponding to the permutation inference. The results are robust to choosing different number of iterations.

External Validity. — As List (2020) notes, "all results are externally valid to some setting, and no result will be externally valid to all settings." These elite bureaucrats of Pakistan, their selection procedures and training are similar to many other developing countries, especially India and Bangladesh who, like Pakistan, inherited these bureaucratic institutions during the British Colonial rule of the Indian subcontinent. Pakistan, India and Bangladesh alone consist of more than a quarter of world population making this study particularly relevant for a large number of people. We also follow List (2020)'s SANS (Selection-Attrition-Naturalness-Scaling) conditions in our discussion of generalizability of our results. First, in terms of selection, our sample consists of all 213 elite policy makers that entered service in Pakistan via competitive examinations in a given year (that we have anonymized). In behavioral games our compliance is 100% given our close cooperation with the Academy, while in blood donations, volunteering and orphanage visits we still have close to 90% compliance given the credibility of prominent blood bank soliciting calls and the Academy organizing the field visits. Considering the naturalness of the setting, time frame and choice task, we obtain natural measures such as blood donations. The policy makers are not placed on an artificial margin and perform natural tasks in the field. Finally, in terms of scaling our intervention to increase effective altruism in other settings, the intervention is cheap to deliver and may be particularly useful for developing countries who face strict resource constraints. The soft-skills training is delivered online so may also be scaled to other high-stakes decision makers such as judges and CEOs in several developing countries. We, however, view these results as a WAVE1 insight, in the nomenclature of List (2020), and replications need to be completed to understand if the effect sizes can be applied to other general populations as well as high-stakes decision makers in other contexts.

Multiple Hypothesis Testing. — Another key empirical issue is that we are testing multiple hypotheses. The public officials played 12 games and were assigned to three treatment arms, so we conducted 36 hypothesis tests. Under the assumption that none of the treatments have any effect on any outcome (all null hypotheses cannot be rejected), and that the outcomes are independent, then the probability of one or more false rejections when using a critical value of 0.05 is 1-0.95^36 = 85%. As a result, in order to reduce the likelihood of these false rejections, we adjust for the fact that we are testing for multiple hypotheses. Following the literature, we use sharpened False Discovery Rate (FDR) q-values suggested by Anderson (2008) (see for instance Heckman et al. (2018) for an application). These sharpened q-values are presented in square brackets in Table B14 where we also show

standard p-values from our regressions in parentheses for comparison. Similar results are found when we employ <u>List et al. (2019)</u> familywise error rate correction (FWER) that uses a bootstrapping approach to incorporate the point dependence structure of different treatments and also allows p-values to be correlated while adjusting for multiple hypotheses. Our results remain robust at conventional significance levels.

Experimental Demand. — It is also unlikely that experimental demand drives our results – i.e., deputy ministers in the utilitarian treatment behaving in a way they feel they are expected to by the experimenter. This is due to several reasons. First and foremost, the annual budgetary requests made by the deputy ministers to the Ministry of Finance are independent from both the experimenter and the Academy. Especially relevant is the fact these budgetary requests were made months after these ministers have received their final assessment scores from the academy and have already graduated in a "passing out ceremony", therefore, they were made at a time when the Academy or the experimenter had not much sway or power to sanction the ministers. Second, the treatment group only responded to blood bank donation requests when their exact blood type was requested. Third, malleability also emphasized empathy, and experimenter demand effects would plausibly also affect those treatment groups as well. Fourth, enhanced theory of mind for the utilitarian group is challenging to explain through experimenter demand since it is arguably a difficult task. Finally, a number of high-stakes administrative assessment scores including soft-skills and teamwork assessments were conducted separately from the research team as part of regular coursework for the Academy.³² The measurements and patterns in data, therefore, indicate that experimenter demand is unlikely to explain our results. Taken together, our sensitivity analysis strongly suggests that our results are robust to multiple hypothesis testing, experimenter demand, small samples, and lack of balance on utilitarian treatment impact on prosocial behavior, in precisely the skill sets associated with the 21st century economy (teamwork, coordination, cooperation, theory of mind).

VI. Conclusion

We find that training high-stakes decision makers in different schools of thought to cultivate prosociality yielded significant impacts from training in the utility of empathy.

-

³² We also observe no impact of the malleability treatment on prosocial behavior which is also inconsistent with experimental demand explaining our results.

Soft-skills have been formally modeled to reduce coordination costs so that teams, organizations, and society work together more effectively. We provide causal evidence on the impacts of training effective altruism on soft-skills of deputy ministers' teamwork and coordination, as well as theory of mind (mentalizing) that is critical in models of soft skills.

Laboratory measures of altruism, charitable donations, cooperation, coordination and theory of mind in strategic dilemmas were impacted. Independent assessments of teamwork and skills as deputy ministers also increased. Treated ministers doubled their blood donations in response to blood banks—but only when the specific blood type matching the minister was requested. Orphanage visits and volunteering also increased. The effects are persistent over twelve months. Training effective altruism had important consequences on policymaking and shaped how ministers performed their official duties: funding recommendations for orphanage and school renovations quadrupled. Training effective altruism via lectures, structured discussions, and a book assignment has a similar effect size on prosocial behavior (0.4-0.6 standard deviation) as a one-year mentoring program of elementary school children.

The estimated effects on perspective-taking from a recent one-year, 3-hour-per-week curriculum found an effect size of 0.3 standard deviations for Reading the Eyes in the Mind Test for school children (Alan et al., 2021). In this test, subjects are asked to guess the emotion from a pair of eyes. The guessing game (Nagel, 1995) is a strategic dilemma and also measures the ability to take the perspective of others. The estimated effect in the guessing game in our intervention is about twice as large, i.e., 0.6 standard deviations.

Much attention has focused on childhood interventions, though some work on workplace-based programs that teach character skills have made important strides, yet no randomized control trial attempts to train prosociality in different schools of thought in adults (Kautz et al., 2014). We show that empathy can be enhanced even among adults, which is consistent with evidence that cognitive behavioral therapy impacted outcomes of adults in Liberia (Blattman et al., 2017). Future research could test additional schools of thought on normative ethics besides the two in our study and investigate their welfare consequences.

References

- 1. Abeler, J., Nosenzo, D. and Raymond, C., 2019. Preferences for truth-telling. *Econometrica*, 87(4), pp.1115-1153.
- 2. Alan, S., Baysan, C., Gumren, M. and Kubilay, E., 2021. Building social cohesion in ethnically mixed schools: An intervention on perspective taking. *The Quarterly Journal of Economics*, *136*(4), pp.2147-2194.
- 3. Alan, S. and Ertac, S., 2018. Fostering patience in the classroom: Results from randomized educational intervention. *Journal of Political Economy*, 126(5), pp.1865-1911.
- 4. Alatas, V., Chandrasekhar, A.G., Mobius, M., Olken, B.A. and Paladines, C., 2019. When celebrities speak: A nationwide Twitter experiment promoting vaccination in Indonesia (No. w25589). National Bureau of Economic Research.
- 5. Alger, I. and Weibull, J.W., 2013. Homo moralis—preference evolution under incomplete information and assortative matching. *Econometrica*, 81(6), pp.2269-2302.
- 6. Anderson, M.L., 2008. Multiple inference and gender differences in the effects of early intervention: A reevaluation of the Abecedarian, Perry Preschool, and Early Training Projects. *Journal of the American Statistical Association*, 103(484), pp.1481-1495.
- 7. Angrist, J.D. and Pischke, J.S., 2014. *Mastering'metrics: The path from cause to effect*. Princeton university press.
- 8. Ashraf, N., Bandiera, O., Davenport, E. and Lee, S.S., 2020. Losing prosociality in the quest for talent? Sorting, selection, and productivity in the delivery of public services. *American Economic Review, 110*(5), pp.1355-94.
- 9. Autor, D.H., Dorn, D. and Hanson, G.H., 2015. Untangling trade and technology: Evidence from local labour markets. *The Economic Journal*, *125*(584), pp.621-646.
- Ballesta, S., Shi, W., Conen, K.E. and Padoa-Schioppa, C., 2020. Values encoded in orbitofrontal cortex are causally related to economic choices. *Nature*, 588(7838), pp.450-453.
- 11. Barfort, S., Harmon, N.A., Hjorth, F. and Olsen, A.L., 2019. Sustaining honesty in public service: The role of selection. *American Economic Journal: Economic Policy,* 11(4), pp.96-123.
- 12. Bartling, B. and Fischbacher, U., 2012. Shifting the blame: On delegation and responsibility. *The Review of Economic Studies*, 79(1), pp.67-87.

- 13. Barr, A. and Serneels, P., 2009. Reciprocity in the workplace. *Experimental Economics*, 12(1), pp.99-112.
- 14. Bašić, Z., Falk, A. and Kosse, F., 2020. The development of egalitarian norm enforcement in childhood and adolescence. *Journal of Economic Behavior & Organization*, 179, pp.667-680.
- 15. Batson, C.D., 1997. Self-other merging and the empathy-altruism hypothesis: Reply to Neuberg et al.(1997).
- 16. Bénabou, R. and Tirole, J., 2004. Willpower and personal rules. *Journal of Political Economy*, 112(4), pp.848-886.
- 17. Bénabou, R. and Tirole, J., 2006. Incentives and prosocial behavior. *American economic review*, 96(5), pp.1652-1678.
- 18. Bénabou, R. and Tirole, J., 2011. Identity, morals, and taboos: Beliefs as assets. *The Quarterly Journal of Economics*, 126(2), pp.805-855.
- 19. Berg, J., Dickhaut, J. and McCabe, K., 1995. Trust, reciprocity, and social history. *Games and economic behavior*, 10(1), pp.122-142.
- 20. Besley, T. and Ghatak, M., 2018. Prosocial motivation and incentives. *Annual Review of Economics*, *10*, pp.411-438.
- 21. Bettinger, E. and Slonim, R., 2006. Using experimental economics to measure the effects of a natural educational experiment on altruism. *Journal of Public Economics*, 90(8-9), pp.1625-1648.
- 22. Blattman, C., Jamison, J.C. and Sheridan, M., 2017. Reducing crime and violence: Experimental evidence from cognitive behavioral therapy in Liberia. *American Economic Review*, 107(4), pp.1165-1206.
- 23. Bloom, N. and Van Reenen, J., 2011. Human resource management and productivity. In *Handbook of labor economics* (Vol. 4, pp. 1697-1767). Elsevier.
- 24. Burks, S.V., Nosenzo, D., Anderson, J., Bombyk, M., Ganzhorn, D., Götte, L. and Rustichini, A., 2016. Lab measures of other-regarding preferences can predict some related on-the-job behavior: Evidence from a large scale field experiment.
- 25. Cappelen, A.W., Nygaard, K., Sørensen, E.Ø. and Tungodden, B., 2015. Social preferences in the lab: A comparison of students and a representative population. *The Scandinavian Journal of Economics*, 117(4), pp.1306-1326.
- 26. Cappelen, A., List, J., Samek, A. and Tungodden, B., 2020. The effect of early-childhood education on social preferences. *Journal of Political Economy*, 128(7), pp.2739-2758.

- 27. Chen D.L., Schonger M., Wickens C., 2016. oTree An open-source platform for laboratory, online, and field experiments. *Journal of Behavioral and Experimental Finance*, *9*, pp. 88-97.
- 28. Clingingsmith, D., Khwaja, A.I. and Kremer, M., 2009. Estimating the impact of the Hajj: religion and tolerance in Islam's global gathering. *The Quarterly Journal of Economics*, 124(3), pp.1133-1170.
- 29. Cooper, D.J. and Kagel, J.H., 2016. 4. Other-Regarding Preferences. In *The Handbook of Experimental Economics, Volume 2* (pp. 217-289). Princeton University Press.
- 30. Coricelli, G. and Nagel, R., 2009. Neural correlates of depth of strategic reasoning in medial prefrontal cortex. *Proceedings of the National Academy of Sciences, 106*(23), pp.9163-9168.
- 31. Deming, D.J., 2017. The growing importance of social skills in the labor market. *The Quarterly Journal of Economics*, 132(4), pp.1593-1640.
- 32. Deming, D. and Weidmann, B., 2021. Team Players: How Social Skills Improve Team Performance. *Forthcoming Econometrica*.
- 33. Dohmen, T., Falk, A., Huffman, D. and Sunde, U., 2018. On the relationship between cognitive ability and risk preference. *Journal of Economic Perspectives*, 32(2), pp.115-34.
- 34. Duffau, H., 2014. The huge plastic potential of adult brain and the role of connectomics: new insights provided by serial mappings in glioma surgery. *Cortex*, 58, pp.325-337.
- 35. Duflo, E., Dupas, P. and Kremer, M., 2015. Education, HIV, and early fertility: Experimental evidence from Kenya. *American Economic Review, 105*(9), pp.2757-97.
- 36. Engel, C., 2011. Dictator games: A meta study. *Experimental economics*, 14(4), pp.583-610.
- 37. Eskreis-Winkler, L., Milkman, K.L., Gromet, D.M. and Duckworth, A.L., 2019. A large-scale field experiment shows giving advice improves academic outcomes for the advisor. *Proceedings of the National Academy of Sciences*, *116*(30), pp.14808-14810.
- 38. Falk, A., Neuber, T. and Szech, N., 2020. Diffusion of being pivotal and immoral outcomes. *The Review of Economic Studies*, 87(5), pp.2205-2229.
- 39. Federal Government of Pakistan, 2019. Central Superior Services. Retrieved from https://css.com.pk/

- 40. Fehr, E. and Gächter, S., 2002. Altruistic punishment in humans. *Nature*, 415(6868), pp.137-140.
- 41. Finan, F., Olken, B.A. and Pande, R., 2017. The personnel economics of the developing state. In *Handbook of Economic Field Experiments* (Vol. 2, pp. 467-514). North-Holland.
- 42. Fischbacher, U. and Föllmi-Heusi, F., 2013. Lies in disguise—an experimental study on cheating. *Journal of the European Economic Association*, 11(3), pp.525-547.
- 43. Fisman, R., Kariv, S. and Markovits, D., 2007. Individual preferences for giving. *American Economic Review*, 97(5), pp.1858-1876.
- 44. FPSC, 2021. Federal Public Service Commission of Pakistan. Administrative Data Archives.
- 45. Francois, P., Fujiwara, T. and Van Ypersele, T., 2018. The origins of human prosociality: Cultural group selection in the workplace and the laboratory. *Science advances*, 4(9), p.eaat2201.
- 46. Galinsky, A.D. and Moskowitz, G.B., 2000. Perspective-taking: decreasing stereotype expression, stereotype accessibility, and in-group favoritism. *Journal of personality and social psychology*, 78(4), p.708.
- 47. Galinsky, A.D. and Ku, G., 2004. The effects of perspective-taking on prejudice: The moderating role of self-evaluation. *Personality and Social Psychology Bulletin*, *30*(5), pp.594-604.
- 48. Gertler, P., Heckman, J., Pinto, R., Zanolini, A., Vermeersch, C., Walker, S., Chang, S.M. and Grantham-McGregor, S., 2014. Labor market returns to an early childhood stimulation intervention in Jamaica. *Science*, *344*(6187), pp.998-1001.
- 49. Goldhill, O., 2016, The most influential ethicist alive says the world is actually becoming a better place. Quartz. Retrieved on July 3, 2021.
- 50. Gneezy, U., Kajackaite, A. and Sobel, J., 2018. Lying aversion and the size of the lie. *American Economic Review, 108*(2), pp.419-53.
- 51. Grantham-McGregor, S.M., Powell, C.A., Walker, S.P. and Himes, J.H., 1991. Nutritional supplementation, psychosocial stimulation, and mental development of stunted children: the Jamaican Study. *The Lancet*, *338*(8758), pp.1-5.
- 52. Grossman, G. and Baldassarri, D., 2012. The impact of elections on cooperation: Evidence from a lab-in-the-field experiment in Uganda. *American journal of political science*, 56(4), pp.964-985.

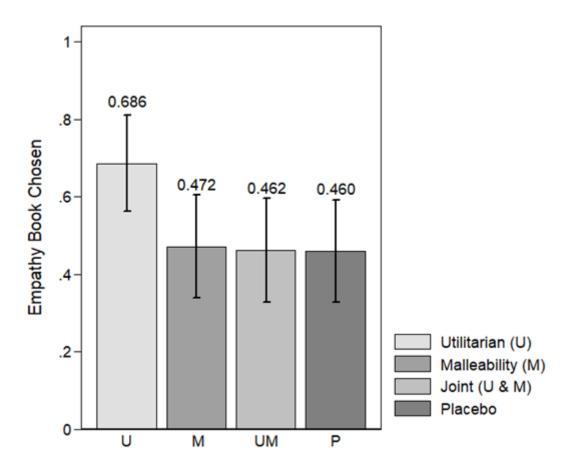
- 53. Guiso, L., Sapienza, P. and Zingales, L., 2009. Cultural biases in economic exchange?. *The quarterly journal of economics*, 124(3), pp.1095-1131.
- 54. Guardian, 2000. The most dangerous man in the world. Retrieved from: https://www.theguardian.com/lifeandstyle/1999/nov/06/weekend.kevintoolis.
- 55. Gulzar, S. and Khan, M.Y., 2021. 'Good Politicians': Experimental Evidence on Motivations for Political Candidacy and Government Performance. Mimeo.
- 56. Güth, W., Schmittberger, R. and Schwarze, B., 1982. An experimental analysis of ultimatum bargaining. *Journal of economic behavior & organization*, *3*(4), pp.367-388.
- 57. Hanna, R. and Wang, S.Y., 2017. Dishonesty and selection into public service: Evidence from India. *American Economic Journal: Economic Policy*, 9(3), pp.262-90.
- 58. Heckman, J., Pinto, R. and Savelyev, P., 2013. Understanding the mechanisms through which an influential early childhood program boosted adult outcomes. *American Economic Review, 103*(6), pp.2052-86.
- 59. Heckman, J.J., García, J.L., and Ziff, A.L., 2018. Gender differences in the benefits of an influential early childhood program. *European economic review, 109*, pp.9-22.
- 60. Heckman, J.J. and Karapakula, G., 2019. *The Perry Preschoolers at late midlife: A study in design-specific inference* (No. w25888). National Bureau of Economic Research.
- 61. Heller, S.B., Shah, A.K., Guryan, J., Ludwig, J., Mullainathan, S. and Pollack, H.A., 2017. Thinking, fast and slow? Some field experiments to reduce crime and dropout in Chicago. *The Quarterly Journal of Economics*, 132(1), pp.1-54.
- 62. Henrich, J.P., Boyd, R., Bowles, S., Fehr, E., Camerer, C. and Gintis, H. eds., 2004. Foundations of human sociality: Economic experiments and ethnographic evidence from fifteen small-scale societies. Oxford University Press on Demand.
- 63. Henrich, J., Boyd, R., Bowles, S., Camerer, C., Fehr, E., Gintis, H., McElreath, R., Alvard, M., Barr, A., Ensminger, J. and Henrich, N.S., 2005. "Economic man" in cross-cultural perspective: Behavioral experiments in 15 small-scale societies. *Behavioral and brain sciences*, 28(6), pp.795-815.
- 64. Imbens, G.W. and Rubin, D.B., 2015. *Causal inference in statistics, social, and biomedical sciences*. Cambridge University Press.
- 65. Kahneman, D., Knetsch, J.L. and Thaler, R.H., 1986. Fairness and the assumptions of economics. *Journal of business*, pp.S285-S300.

- 66. Kautz, T., Heckman, J.J., Diris, R., Ter Weel, B. and Borghans, L., 2014. Fostering and measuring skills: Improving cognitive and non-cognitive skills to promote lifetime success. NBER Working Paper.
- 67. Kling, J.R., Liebman, J.B., Katz, L.F. and Sanbonmatsu, L., 2004. Moving to opportunity and tranquility: Neighborhood effects on adult economic self-sufficiency and health from a randomized housing voucher experiment. *Available at SSRN* 588942.
- 68. Knack, S. and Keefer, P., 1997. Does social capital have an economic payoff? A cross-country investigation. *The Quarterly journal of economics*, 112(4), pp.1251-1288.
- 69. Kosse, F. and Tincani, M.M., 2020. Prosociality predicts labor market success around the world. *Nature communications*, *11*(1), pp.1-6.
- 70. Kosse, F., Deckers, T., Pinger, P., Schildberg-Hörisch, H. and Falk, A., 2020. The formation of prosociality: causal evidence on the role of social environment. *Journal of Political Economy*, 128(2), pp.434-467.
- 71. Levitt, S.D. and List, J.A., 2007. What do laboratory experiments measuring social preferences reveal about the real world? *Journal of Economic perspectives*, 21(2), pp.153-174.
- 72. Lindauer, M., Mayorga, M., Greene, J.D., Slovic, P., Västfjäll, D. and Singer, P., 2020. Comparing the effect of rational and emotional appeals on donation behavior. *Judgment and Decision making*, 15(3).
- 73. List, J.A., Shaikh, A.M. and Xu, Y., 2019. Multiple hypothesis testing in experimental economics. *Experimental Economics*, 22(4), pp.773-793.
- 74. List, J.A., 2020. Non est disputandum de generalizability? a glimpse into the external validity trial (No. w27535). National Bureau of Economic Research.
- 75. Lopez-de-Silanes, F., La Porta, R.F., Shleifer, A. and Vishny, R.W., 1997. Trust in large organizations. *The American Economic Review*, 87(2), pp.333-338.
- 76. MacAskill, W., 2019. The definition of effective altruism. *Effective Altruism: Philosophical Issues*, 2016(7), p.10.
- 77. Maass, A., Salvi, D., Arcuri, L. and Semin, G.R., 1989. Language use in intergroup contexts: The linguistic intergroup bias. *Journal of personality and social psychology*, 57(6), p.981.
- 78. Muennig, P., Robertson, D., Johnson, G., Campbell, F., Pungello, E.P. and Neidell, M., 2011. The effect of an early education program on adult health: the Carolina

- Abecedarian Project randomized controlled trial. *American journal of public health,* 101(3), pp.512-516.
- 79. Nagel, R., 1995. Unraveling in guessing games: An experimental study. *The American Economic Review*, 85(5), pp.1313-1326.
- 80. Ostrom, E.E., Dietz, T.E., Dolšak, N.E., Stern, P.C., Stonich, S.E. and Weber, E.U., 2002. *The drama of the commons*. National Academy Press.
- 81. Premack, D. and Woodruff, G., 1978. Does the chimpanzee have a theory of mind?. *Behavioral and brain sciences, 1*(4), pp.515-526.
- 82. Robalino, N. and Robson, A., 2016. The evolution of strategic sophistication. *American Economic Review, 106*(4), pp.1046-72.
- 83. Shaukat Khanam Hospital, 2021. Shaukat Khanam Memorial Hospital and Research Centre. Blood Donations Club. Lahore.
- 84. Siegel, D.J., 2011. Mindsight: The new science of empathy.
- 85. Singer, P., 2015. 1. What Is Effective Altruism?. *In The Most Good You Can Do* (pp. 3-12). Yale University Press.
- 86. Smith, A., 1759. *The theory of moral sentiments*. Alexander Kincaid and J. Bell, Edinburgh.
- 87. Smith, A., 1776. *The wealth of nations* (Vol. 11937). W. Strahan and T. Cadell, London.
- 88. SOS Children's Villages Pakistan, 2021. Children Village Lahore.
- 89. Sutter, M., Zoller, C. and Glätzle-Rützler, D., 2019. Economic behavior of children and adolescents–A first survey of experimental economics results. *European Economic Review*, 111, pp.98-121.
- 90. Training Academy Memo, 2020. The Civil Service Academy. Walton Lahore.
- 91. Weisz, E. and Zaki, J., 2017. Empathy building interventions: A review of existing work and suggestions for future directions. *The Oxford handbook of compassion science*, pp.205-217.
- 92. Yeager, D.S., Hanselman, P., Walton, G.M., Murray, J.S., Crosnoe, R., Muller, C., Tipton, E., Schneider, B., Hulleman, C.S., Hinojosa, C.P. and Paunesku, D., 2019. A national experiment reveals where a growth mindset improves achievement. *Nature*, 573(7774), pp.364-369.

Figures and Tables

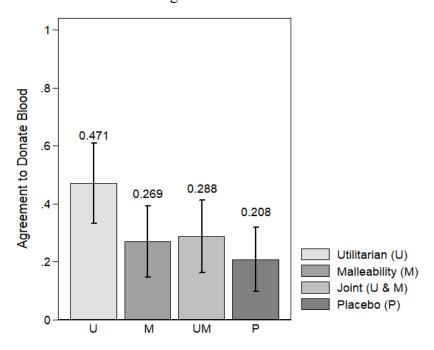
Figure 1: Book on Empathy



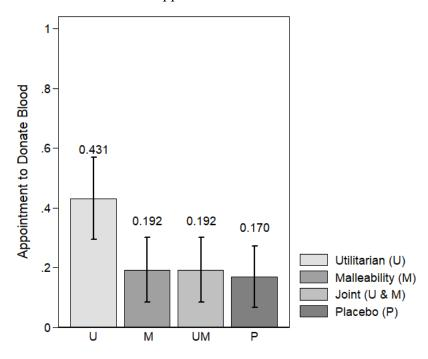
Note: The figure provides averages for the four randomly assigned groups along with the associated confidence intervals. Each bar reports the average fraction of people who selected the book on empathy according to the randomly assigned group. The empathy book is "Mindsight: Transform Your Brain with the New Science of Empathy" by Daniel J. Siegel.

Figure 2: Impact on Blood Donations

Panel A: Agreement to Donate Blood

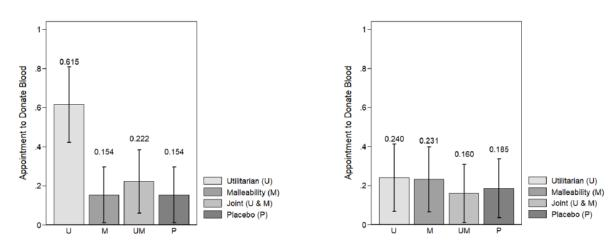


Panel B: Appointment to Donate Blood



Note: The figure provides averages for the four randomly assigned groups along with the associated confidence intervals. Panel A provides averages for answer on the question of agreement to donate blood where one is yes, and no is zero. Likewise, Panel B provides averages for answer on setting an appointment with the blood bank to donate blood where yes is coded as one and no as zero.

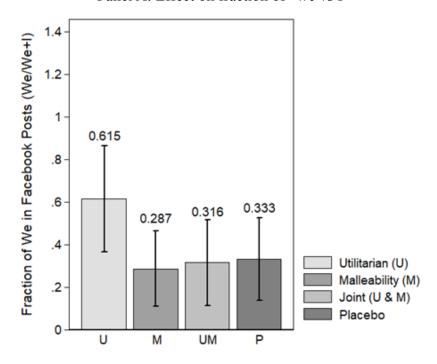
Figure 3: Impact on Blood Donations by specific versus generic request



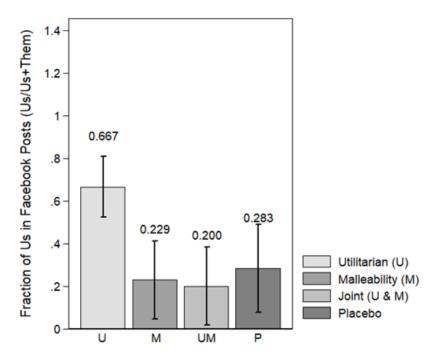
Note: The figure above provides averages for the four randomly assigned groups along with the associated confidence intervals. The figure on the left presents results on urgent truthful requests to donate blood with specific matching blood type of the individual, i.e., "O Positive Blood is urgently needed" (where the individual had the O Positive blood group). The figure on the right report results from a generic request to donate blood i.e. "Blood is urgently needed". These requests for blood donations were made 1.5 months after the intervention by volunteers at a prominent blood bank.

Figure 4: Language Use in Social Media

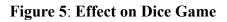
Panel A: Effect on fraction of "we vs I"

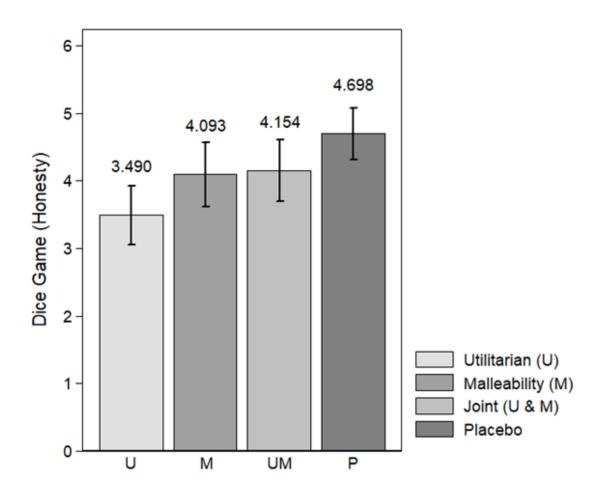


Panel B: Effect on fraction of "us versus them"



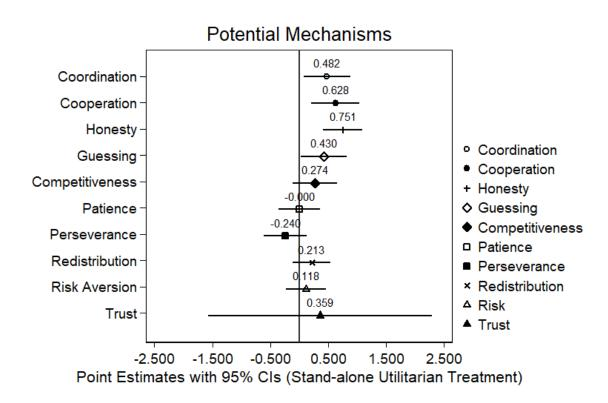
Note: All post treatment social media posts are considered up till 5 months following the interventions. Corresponding table-form representation of coefficient estimates with controls is presented in Appendix B.





Note: The figure provides averages for the four randomly assigned groups along with the associated confidence intervals. Each bar reports the average in the dice game. Higher levels represent more lying or dishonesty.

Figure 6: Exploration of Mechanisms



Notes: The figure depicts the stand-alone utilitarian treatment effects and their 95% confidence intervals. Confidence intervals are based on standard errors clustered at the individual level (the unit of randomization). The vertical line indicates a treatment effect of zero. Dependent variables are standardized to mean zero and standard deviation one. Identical controls as in baseline specification are also always added.

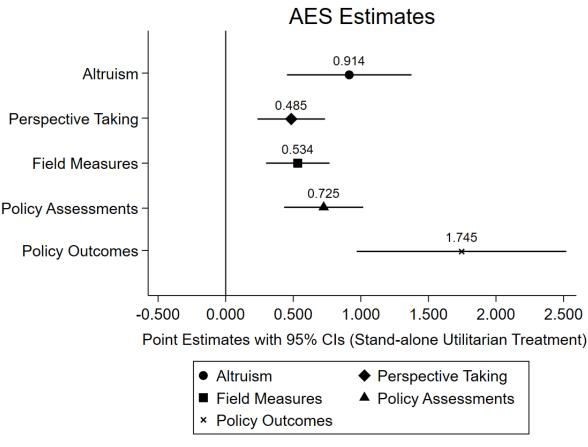


Figure 7: Summary of Main Results

Note: The Figure summarizes our main results using the Average Effect Size (AES) approach of Kling et al. (2004) and Kremer et al. (2009). The AES averages the normalized effects obtained from a seemingly unrelated regression in which each dependent variable is an index of several variables. Normalization is based on the placebo group. Altruism average effect size is computed from combining outcomes of standard dictator and charity games. Perspective-taking outcome games combines guessing, coordination and cooperation games. The field outcome is an index that combines blood donations and orphanage visits, while policy assessments combine soft-skills and teamwork course assessments. Finally, policy outcomes combine letters sent and funds recommended to the finance ministry of Pakistan for orphanage and school renovations.

Table 1: Baseline Characteristics, by Treatment Group

					Bal	ance tests:	p-value for to	value for test that:	
	Utilitarianism (U)	Malleability (M)	Utilitarianism & Malleability (UM)	Placebo (P)	U=P	M=P	UM=P	UM=U UM=M	
Baseline Blood Donations	0.528	0.593	0.472	0.453	0.782	0.171	0.325	0.440	
	[0.504]	[0.496]	[0.504]	[0.503]				0.151	
Psychological	7.302	7.167	7.283	7.302	0.768	0.379	0.768	0.999	
Assessment Scores	[1.085]	[1.240]	[0.968]	[1.137]				0.475	
Writing Assessment	653.802	651.480	660.401	656.735	0.640	0.276	0.208	0.291	
Scores	[36.224]	[28.718]	[36.377]	[29.999]				0.152	
Interview Assessment	132.788	129.360	131.623	130.600	0.475	0.464	0.833	0.758	
Scores	[24.272]	[18.591]	[21.760]	[16.800]				0.566	
Mada Assessment Comme	7.189	7.259	7.019	7.415	0.817	0.883	0.184	0.502	
Math Assessment Scores	[1.039]	[1.262]	[1.152]	[1.151]				0.364	
Female	0.415	0.370	0.472	0.415	0.785	0.620	0.533	0.845	
	[0.498]	[0.487]	[0.504]	[0.498]				0.507	
Birth in Political Capital	0.359	0.352	0.283	0.302	0.340	0.614	0.285	0.217	
	[0.484]	[0.482]	[0.455]	[0.464]				0.336	
Asset Ownership	0.283	0.315	0.245	0.321	0.882	0.659	0.234	0.524	
	[0.455]	[0.469]	[0.434]	[0.471]				0.318	
Income	35273.774	40101.852	27849.057	33698.113	0.781	0.156	0.068*	0.198	
	[29089.252]	[30944.774]	[25649.559]	[24263.446]				0.048**	
Age	26.491	29.963	26.660	26.981	0.203	0.321	0.722	0.575	
	[2.120]	[2.083]	[2.377]	[2.406]				0.411	
Years of Education	14.793	15.148	15.038	15.321	0.061	0.396	0.568	0.425	
	[0.988]	[0.998]	[1.143]	[1.221]		0.570	0.500	0.383	
Visited Foreign Country	0.208	0.222	0.245	0.226	0.722	0.756	0.690	0.645	
	[0.409]	[0.420]	[0.434]	[0.423]	0.722	0.730	0.090	0.956	
On and on 1 Company		[0.420]	[0.434]	[0.423]				0.930	
Occupational Group Design Administrative Service	ation					0.031*			
Chiefs	0.226	0.074	0.208	0.170	0.200	*	0.390	0.795	
	[0.423]	[0.264]	[0.409]	[0.379]				0.066*	
Police Chiefs	0.132	0.111	0.057	0.094	0.348	0.723	0.239	0.196	
	[0.342]	[0.317]	[0.233]	[0.295]				0.348	
Federal Revenue Chiefs	0.189	0.259	0.226	0.208	0.519	0.431	0.908	0.642	
Familian Camilian Chiefe	[0.395]	[0.442]	[0.423]	[0.409]	0.150		0.04544	0.685	
Foreign Service Chiefs	0.038	0.074	0.151	0.076	0.159	0.751	0.045**	0.037**	
All Other Occumation -1	[0.192]	[0.264]	[0.361]	[0.267]				0.154	
All Other Occupational Groups	0.302	0.352	0.208	0.359	0.953	0.391	0.076*	0.293	
Number of candidates	[0.464]	[0.482]	[0.469]	[0.484]				0.107	
(total=213)	53	54	53	53					

Notes: Individual averages. Standard deviations in brackets. p-values corresponding to F-statistics are presented in italics. *Significant at the 10 percent level, ** at the 5 percent level.

Table 2: Impact of Treatments on Altruism – Dictator Games - Normalized

	Altruisn	n Game	Charity	y Game
	(1)	(2)	(3)	(4)
Stand-alone Utilitarian (U)	0.064***	0.061***	0.178**	0.215**
	(0.023)	(0.021)	(0.088)	(0.091)
Stand-alone Malleability (<i>M</i>)	-0.020	-0.021	-0.011	-0.013
	(0.020)	(0.019)	(0.096)	(0.093)
Joint Treatment (<i>UM</i>)	-0.006	-0.018	-0.007	-0.046
,	(0.010)	(0.012)	(0.096)	(0.093)
Individual Controls	No	Yes	No	Yes
Observations	213	213	213	213
Mean of dep. var. (placebo)	0.498	0.498	0.604	0.604
p-value (test: $U = UM$)	0.004**	0.001**	0.035**	0.004**
p-value (test: $M = UM$)	0.485	0.849	0.967	0.716
p-value (test: $U = M$)	0.004**	0.002**	0.032**	0.012**
<i>p-value</i> (test: $UM = U + M$)	0.107	0.047**	0.180	0.056

Robust standard errors clustered at individual level appear in brackets. The dependent variables are normalized to an index between 0 and 1. *U*, *M* and *UM* are dummy variables indicating randomly assigned Utilitarian, Malleability and Joint treatments. The estimations obtained from OLS regressions includes the following controls: written test scores, interview test scores, gender, birth in political capitals, asset ownership, income before joining civil service, age, education, foreign visits and occupational group dummies. *** p<0.01, ** p<0.05, * p<0.1.

Table 3: Impact of Treatments on Book Choice and Soft Skills Scores

	Empathy Book Choice		Soft-Skil	ls Scores
	(1)	(2)	(3)	(4)
Stand-alone Utilitarian (U)	0.226**	0.232**	0.104***	0.116***
	(0.092)	(0.098)	(0.025)	(0.025)
Stand-alone Malleability (<i>M</i>)	0.030	0.040	0.005	0.003
· , ,	(0.096)	(0.097)	(0.026)	(0.025)
Joint Treatment (<i>UM</i>)	-0.017	-0.066	-0.004	-0.001
,	(0.096)	(0.097)	(0.027)	(0.026)
Individual Controls	No	Yes	No	Yes
Observations	213	213	213	213
Mean of dep. var. (placebo)	0.460	0.460	0.541	0.541
p-value (test: $U = UM$)	0.009**	0.001**	0.000**	0.000**
p-value (test: $M = UM$)	0.622	0.264	0.755	0.882
p-value (test: $U = M$)	0.036**	0.042**	0.000**	0.000**
<i>p-value</i> (test: $UM = U + M$)	0.041**	0.013**	0.003**	0.002**

Robust standard errors clustered at individual level appear in brackets. The dependent variables are normalized to an index between 0 and 1. *U*, *M* and *UM* are dummy variables indicating randomly assigned Utilitarian, Malleability and Joint treatments. The estimations obtained from OLS regressions includes the following controls: written test scores, interview test scores, gender, birth in political capitals, asset ownership, income before joining civil service, age, education, foreign visits and occupational group dummies. *** p<0.01, ** p<0.05, * p<0.1.

Table 4: Results from the Field - Blood Donations, Orphanage Visits and Volunteering

Blood Donations

	Agreement to Donate		Appointment to Donate		Orphanage Visit	Volunteering in Schools
	(1)	(2)	(3)	(4)	(5)	(6)
Stand-alone Utilitarian (<i>U</i>)	0.263***	0.062	0.284***	0.104	0.217**	0.226**
	(0.095)	(0.137)	(0.087)	(0.125)	(0.097)	(0.089)
Stand-alone Malleability (M)	0.081	0.063	0.041	0.062	0.003	0.104
	(0.086)	(0.129)	(0.077)	(0.127)	(0.091)	(0.086)
Joint Treatment (<i>UM</i>)	0.090	0.145	0.042	-0.026	0.052	0.091
	(0.087)	(0.127)	(0.075)	(0.105)	(0.090)	(0.085)
Blood Group Told (<i>T</i>)		-0.069		-0.059		
		(0.147)		(0.143)		
Blood Group Told X Stand-alone Utilitarian (UX T)		0.397**		0.355**		
		(0.192)		(0.173)		
Blood Group Told X Stand-alone Malleability ($M \times T$)		0.040		-0.041		
		(0.183)		(0.169)		
Blood Group Told X Joint Treatment (UM X T)		-0.093		0.137		
		(0.175)		(0.153)		
Individual Controls Observations	Yes 205	Yes 205	Yes 205	Yes 205	Yes 213	Yes 213
Mean of dep. var. (placebo)	0.192	0.192	0.154	0.154	0.264	0.358
p-value (test: $U = UM$)	0.081	0.572	0.009**	0.302	0.087*	0.145
p-value (test: $M = UM$)	0.926	0.545	0.991	0.473	0.584	0.881
p-value (test: $U = M$)	0.058	0.994	0.008**	0.754	0.025**	0.185
p-value (test: $UM = U + M$)	0.058	0.922	0.020**	0.294	0.208	0.064*

Robust standard errors clustered at individual level appear in brackets. The dependent variable in columns (1) and (2) are dummies that switch on for agreement to donate blood. The dependent variable in columns (3) and (4) are dummies for setting up an actual appointment for blood donation at a local blood bank. The dependent variable in columns (4) and (5) are dummies for choosing to visit orphanage and volunteering at impoverished schools relative to choice of attending a lecture by a senior bureaucrat. U, M and UM are dummy variables indicating randomly assigned Utilitarian, Malleability and Joint treatments. The estimations obtained from OLS regressions includes the following controls: written test scores, interview test scores, gender, birth in political capitals, asset ownership, income before joining civil service, age, education, foreign visits and occupational group dummies. *** p < 0.01, ** p < 0.05, * p < 0.1.

Table 5: Impact on Perceived Importance of Emotional Intelligence, Teamwork and Quantitative Assessment
- Standardized

	•	of Emotional igence	Teamwork Assessments		~	titative sment
	(1)	(2)	(3)	(4)	(5)	(6)
Stand-alone Utilitarian (U)	0.823*** (0.193)	0.840*** (0.199)	0.593*** (0.181)	0.615*** (0.191)	0.064 (0.209)	0.106 (0.211)
Stand-alone Malleability (M)	0.189 (0.204)	0.159 (0.217)	-0.187 (0.180)	-0.197 (0.191)	-0.098 (0.189)	-0.078 (0.190)
Joint Treatment (UM)	0.170 (0.214)	0.255 (0.224)	-0.334 (0.175)	-0.366 (0.199)	0.050 (0.190)	0.062 (0.214)
Individual Controls	No	Yes	No	Yes	No	Yes
Observations	199	199	199	199	199	199
p-value (test: $U = UM$)	0.000***	0.002***	0.000***	0.000***	0.938	0.825
p-value (test: $M = UM$)	0.908	0.615	0.436	0.403	0.496	0.552
p-value (test: $U = M$) p-value (test: $UM = U + M$)	0.000*** 0.001***	0.001*** 0.007***	0.000*** 0.007**	0.000*** 0.007**	0.453 0.764	0.403 0.906

Robust standard errors clustered at individual level appear in brackets. All dependent variables are standardized to mean 0 and standard deviation of 1. Dependent variable in Columns (1) and (2) is standardized variable to mean 0 and standard deviation 1 of the rating on a scale of 1 to 5 with 1 being not important at all and 5 as very important on the statement "How important do you think emotional intelligence i.e. the ability to monitor one's own and other people's emotions, to discriminate between different emotions is in public policy making?" *U, M* and *UM* are dummy variables indicating randomly assigned Utilitarian, Malleability and Joint treatments. Dependent variable in Columns (3) and (4) present scores from regular public policy training courses at the Academy on the original scale of 0 to 10 on the workshop *Teams & Group Decisions*. This workshop simulates real decision these policymakers make in the field and assess the elite policymakers on their ability to respond as a team. Both teamwork are marked by a committee of senior bureaucrats and academics. Dependent variable in Columns (5) and (6) scores on *Quantitative Assessment* is reported. The assessment content included statistical inference course with emphasis on hypothesis testing, multivariate regression analysis with applications to policy-making and randomized evaluations. The estimations obtained from OLS regressions includes the following controls: written test scores, interview test scores, gender, birth in political capitals, asset ownership, income before joining civil service, age, education, foreign visits and occupational group dummies. *** p<0.05, * p<0.05.* p<0.1.

Table 6: Impact of Treatments on Policy

	Orphanage Re	enovation Policy	School Rei	novation Policy
	Letter Sent	Funds Recommende d (PKR)	Letter Sent	Funds Recommende d (PKR)
	(1)	(2)	(3)	(4)
U	0.306***	72,708**	0.386***	78,101**
	(0.0754)	(30,867)	(0.0892)	(30,181)
M	0.0599	19,007	-0.0381	17,764
	(0.0562)	(25,173)	(0.0768)	(13,888)
UM	0.0939	17,448	-0.0451	25,848
	(0.0597)	(24,144)	(0.0755)	(18,399)
Individual Controls Observations R-squared Mean of dep. var.	Yes	Yes	Yes	Yes
	201	201	201	201
	0.197	0.125	0.253	0.147
(placebo)	0.041	18367.35	0.163	8367.35

U, M and UM are dummy variables indicating randomly assigned Utilitarian, Malleability and Joint treatments. The estimations obtained from OLS regressions includes the following controls: written test scores, interview test scores, gender, birth in political capitals, asset ownership, income before joining civil service, age, education, foreign visits and occupational group dummies. *** p<0.01, ** p<0.05, * p<0.1.

Table 7: Impact of Treatments on Decision Making - Normalized

	Cooperation Game		Coordinat	Coordination Game		ig Game
	(1)	(2)	(3)	(4)	(5)	(6)
Stand-alone Utilitarian (U)	0.138***	0.136***	0.078**	0.065*	0.136**	0.116**
	(0.046)	(0.0489)	(0.033)	(0.035)	(0.062)	(0.058)
Stand-alone Malleability (<i>M</i>)	-0.042	-0.040	0.0213	0.018	0.040	0.037
•	(0.040)	(0.040)	(0.029)	(0.031)	(0.054)	(0.055)
Joint Treatment (<i>UM</i>)	-0.003	-0.009	0.012	0.010	0.054	0.038
	(0.037)	(0.040)	(0.034)	(0.033)	(0.054)	(0.060)
Individual Controls	No	Yes	No	Yes	No	Yes
Observations	213	213	213	213	213	213
Mean of dep. var. (placebo)	0.535	0.535	0.849	0.849	0.085	0.085
p-value (test: $U = UM$)	0.001**	0.002**	0.045**	0.088	0.210	0.246
p-value (test: $M = UM$)	0.264	0.405	0.748	0.803	0.810	0.983
p-value (test: $U = M$)	0.000**	0.000**	0.048**	0.093	0.142	0.216
<i>p-value</i> (test: $UM = U + M$)	0.087	0.083	0.048**	0.117	0.151	0.173

Robust standard errors clustered at individual level appear in brackets. The dependent variables is normalized to an index between 0 and 1. U, M and UM are dummy variables indicating randomly assigned Utilitarian, Malleability and Joint treatments. The estimations obtained from OLS regressions includes the following controls: written test scores, interview test scores, gender, birth in political capitals, asset ownership, income before joining civil service, age, education, foreign visits and occupational group dummies. *** p<0.01, ** p<0.05, * p<0.1.

Table 8: Alternative Mechanisms - Normalized

	Competition Game	Patience Game	Perseverance Game	Redistributio n Game	Risk Aversion Game	Trust Game
	(1)	(2)	(3)	(4)	(5)	(6)
Stand-alone Utilitarian (U)	0.102 (0.093)	-0.002 (0.018)	-0.070 (0.056)	0.013 (0.010)	0.007 (0.046)	0.043 (0.055)
Stand-alone Malleability (<i>M</i>)	0.014 (0.880)	-0.009 (0.022)	-0.057 (0.060)	0.009 (0.009)	-0.011 (0.052)	-0.026 (0.058)
Joint Treatment (UM)	0.058 (0.536)	-0.014 (0.019)	0.025 (0.070)	0.008 (0.008)	-0.047 (0.053)	-0.015 (0.053)
Individual Controls	Yes	Yes	Yes	Yes	Yes	Yes
Observations Mean of dep. var. (placebo)	213 0.321	213 0.604	213 0.132	213 0.492	213 0.732	213 0.538
p-value (test: $U = UM$) p-value (test: $M = UM$) p-value (test: $U = M$)	0.658 0.662 0.368	0.462 0.804 0.750	0.165 0.210 0.803	0.434 0.780 0.651	0.270 0.499 0.711	0.822 0.236 0.187
p-value (test: $UM = U + M$)	0.677	0.907	0.096	0.171	0.534	0.683

Robust standard errors clustered at individual level appear in brackets. The dependent variables is normalized to an index between 0 and 1. U, M and UM are dummy variables indicating randomly assigned Utilitarian, Malleability and Joint treatments. The estimations obtained from OLS regressions includes the following controls: written test scores, interview test scores, gender, birth in political capitals, asset ownership, income before joining civil service, age, education, foreign visits and occupational group dummies. *** p<0.01, ** p<0.05, * p<0.1.

Table 9: Causal Mediation Analysis – Mechanism

	Orphanage	Renovation Policy	School R	Penovation Policy
		Funds		Funds
	Letter	Recommended	Letter	Recommended
	Sent	(PKR)	Sent	(PKR)
	(1)	(2)	(3)	(4)
U	-0.0703	-31,895	-0.250*	-3,443
	(0.0610)	(20,961)	(0.136)	(20,214)
M	0.208*	71,262	-0.0659	41,749
	(0.108)	(44,827)	(0.151)	(30,768)
UM	0.0284	24,604	-0.0430	60,145
	(0.109)	(51,114)	(0.168)	(45,833)
Empathy Book Assigned	0.0169	22,815	-0.317	-1,291
1 , 0	(0.0534)	(21,408)	(0.203)	(34,365)
UX Empathy Book Assigned	0.458***	56,736	1.124***	119,067**
1 ,	(0.138)	(40,251)	(0.229)	(51,932)
M X Empathy Book Assigned	-0.318**	-115,090**	0.0983	-16,161
7 7	(0.134)	(47,621)	(0.254)	(45,536)
UM X Empathy Book				
Assigned	-0.133	-68,845	0.213	-21,556
C	(0.119)	(45,727)	(0.233)	(44,478)
Individual Controls	Yes	Yes	Yes	Yes
Observations	201	201	201	201
R-squared	0.328	0.204	0.429	0.196
Mean of dep. var. (placebo)	0.041	18367.35	0.163	8367.35

Robust standard errors appear in brackets (clustered at the individual level). The dependent variables are letters sent and funds requested from Pakistan's Finance Ministry (in Pakistani Rupees) for budget allocation for Orphanage, School renovations, and deworming in the deputy minister district, respectively. U, M and UM are dummy variables indicating randomly assigned Utilitarian, Malleability and Joint treatments. Empathy book assigned is a dummy variable that switches on when Mindsight: Science of Empathy book is assigned to participants. This book is randomly assigned conditional on the book being chosen. U X Empathy Book, MX Empathy Book, and UM X Empathy Book are the interaction terms of U, M, and UM with Empathy Book, respectively. The controls include Empathy Book Chosen (a dummy variable that switches on when empathy book is chosen by the participants) and its interaction with all the treatments. The estimations obtained from OLS regressions includes the following controls: empathy book chosen, interaction of empathy book chosen with all the treatments, written test scores, interview test scores, gender, birth in political capitals, asset ownership, income before joining civil service, age, education, foreign visits and occupational group dummies. *** p<0.01, *** p<0.05, * p<0.1.

On l	line	Ap	pen	dix	to:
------	------	----	-----	-----	-----

Training Effective Altruism

By Sultan Mehmood, Shaheen Naseer and Daniel Chen

Contents

A. Consent, Experimental Details

B. Experimental Setup, Transcripts and Additional Tables

Appendix A. Consent and Experimental Details

Appendix A1. Consent

Yes No No

For officers (deputy ministers): I agreed to participate in the research study. I understand the purpose and nature of this study and I am participating voluntarily. I understand that I can withdraw from the study at any time, without any penalty or consequences. Yes No No I grant permission for the data generated from this survey to be used in the researcher's publications on this topic. Yes No No I grant permission to researchers to use my anonymized information for research purposes and this includes my personal data with the Academy. Yes No No For Coordinating Staff at Academy: I agreed to cooperate in the implementation of this research study. I understand the purpose and nature of this study and I am participating voluntarily. I understand that I can withdraw from the study at any time, without any penalty or consequences. Yes No No I grant permission for the data generated from this survey to be used in the researcher's publications on this topic. Yes No No I grant permission to researchers to use my officers' information for research purposes and this includes the administrative data we shared with the researchers.

The video lecture followed a 30-minute group discussion which was structured as follows. 2 candidates from each treatment arm were requested to answer within the treatment arm these two questions:

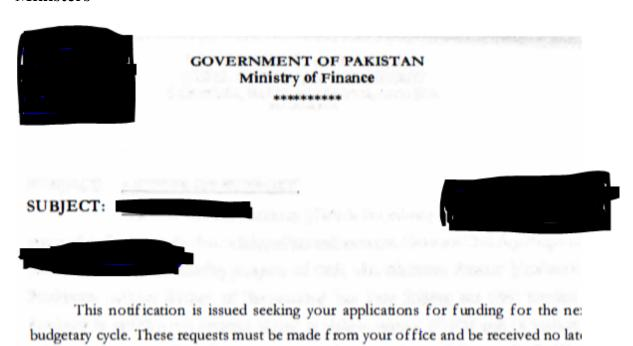
Candidate 1 within the Treatment Arm:

Q1. What do you think was the main messages of the lecture? Q2. How do you think you may apply lessons from today's lecture in your career? Give at least 3 examples.

Candidate 2 within the Treatment Arm:

Q1. What struck you most about todays lecture and why? Please be specific on what you think are the key takeaway of todays lecture. Q2. Can you give three examples on how the lessons of todays workshop could be applied in your official duties?


Appendix A3. Transcript of Notification from Finance Ministry to Deputy Ministers



Please make sure you do not forget to mention your exact position, grad

designation and identity card number with your spending request.

than end of this month.



Appendix A4. Code, Data Availability. Ethics and Inclusion Statements

Appendix A4.1. Code Availability Statement

The full code with unique identifiers to replicate all tables, figures, graphs in main text and appendices (supplementary material) will be provided before publication. Anonymized unique identified dataset along with the code will also be made available for the public on authors' website and AEA public depository prior to publication.

Appendix A4.2. Data Availability Statement

The full anonymized dataset with unique identifiers to replicate all tables, figures, graphs in main text and appendices (supplementary material) will be provided before publication. Anonymized unique identified data will be made publicly available along with a ReadMe file making the replication easier in a publicly accessible repository prior to publication.

Appendix A4.3. Ethics and Inclusion Statement

Our study protocols were reviewed and approved by the two independent Institutional Review Boards. The first ethical approval was received from the New Economic School with IRB number 00011/87 and the second a local IRB from Lahore School of Economics with IRB Number RERC-022021-01. The Lahore School of Economics Ethical Review Board, in particular, made several random spot visits to our experimental site and ensured that all ethical protocols, for instance, consent from participants and administration was sought as per international standards. Majority of the research team is Pakistani with Dr. Shaheen (who identifies with the pronoun her/she) is based in Pakistan. We also closely collaborated with the Academy's training department to design and implement the experiment, who shared our view that this project is important and may bring out important lessons for policymakers and for their own inhouse training programs, allowing them to improve both employee and citizen satisfaction in the future.

Appendix B. Experimental Set-up and Transcripts of Trainings

Commons (2002) Cohort) in Common Training Program (CTP) entering in September (N=213) Randomized treatment assignment Malleability treatment Placebo (N=53) Utilitarian Joint utilitarian and treatment (N=53) malleability (N=53) (N=54) Randomly Assigned Trainings Rolled Out Treatment training period 10th to 20th October 2020 Mandatory Individual Assignment Behavioural games (2 hours workshops in live zoom sessions) (N=213) Behavioural games outcomes recorded from 1st to 5th November (during live Zoom calls with instructor) Empathy in the Field - Blood Donations Outcomes on blood donations collected on 5th and 6th December 2020 Randomized assignment (N=213) Told Their Blood Group Without Blood Group Told (N=106) (N=107) Orphanage visits from 20th - 23th January 2021 Orphanage Visits

Table B1: Experimental Set-up

Note: The exact Commons Group that identifies the cohort and year of training is anonymized as per requests by the Federal Government of Pakistan and the Academy. It is available to the editor on request though a NDA or Non-Disclosure Agreement will need to be signed with Federal Government of Pakistan and FPSC.

Table B2: Transcript of Email sent by Director of Training Academy

Subject: Workshop - Mandatory Material

Dear Officers,

It is my pleasure to welcome you all to the upcoming CSA workshop. With this email, I wanted to send you a link to a training lecture that you should watch very carefully and answer all accompanying questions before and after watching the lecture. Please note this is a mandatory individual training assignment so do NOT share the material or the accompanying questions/answers with anyone, especially your fellow officers. Failure to comply may lead to disciplinary action. I encourage you to watch the lecture twice so that all material contained in the lecture is well understood by you. Please click "finish" once you are completely done. The link with this training lecture is below: [link]

Please access the link assigned to you by clicking on your name and entering your corresponding email. Good luck to you all!

Yours Sincerely,

Director Civil Service Academy

Table B3: Utilitarian Treatment Transcript

I want to welcome all of you. I am your instructor for the soft skills workshop which we are starting next week. The purpose of sending you a presentation is to briefly walk you through some of the core concepts which will provide you the background knowledge that is compulsory for the upcoming workshop next week. And the first thing I want to do is, to make you comfortable. Although, this is compulsory lecture to get acquainted with the required material but there is nothing uptight about this presentation. I am really here for your benefit. I hope that is going to be a worthwhile experience for you. In this slide you see the topics that sort of headlines this presentation; We will talk aboutWhat is empathy, Why it matters, why we need to talk about it. Then we will discuss qualitative or anecdotal evidence that is some examples from bureaucrats to underscore the importance of empathy. After presenting anecdotal evidence, we will discuss the empirical research on empathy. Ok to begin with: In modern economies the relevance of soft skills for organizational performance in the public and private sector is increasingly gaining traction. More than ever before, we are talking about organizational culture in a way that is not primarily focused on profits, regulations, processes and cognitive skills. To contexualize the discussion with some examples, let's take the example of some of the most profitable and biggest firms across the globe. In this table you see the names of companies across the globe which scored highest points in the empathy score. That means employees and employers in these firms are rated very high in empathy. Isn't it fascinating? "It is a puzzling question for economists why the most profitable and biggest firms rank so highly in empathy scores?" Why do firms who earn millions in profits also have high empathy? Is cut throatiness not going to get you more profits? Is the "rational self-interested notion of maximizing profit is most important? "Actually, it seems to be the case that soft skills are critical in all this!! "it may turn out that empathy boosts profit". This occurs because empathy equips stakeholders "employees and employers with the soft skills that allow the companies to navigate complex relationships and satisfy client needs and maintain employee trust and motivation". This empirical evidence is dispelling the view that it is being selfish and unemphatic to others is what will get you ahead in life. So, here are a few interesting definitions of empathy from different sources; this concept has been around for a while, and various religious beliefs teach us that it is something that we should practice as human beings towards others. There are different definitions of empathy in academic literature. Since there seems to be no universally agreed upon definition of empathy, "we don't need to go into the nitty gritty of each specific definition of empathy but in a nutshell empathy is putting yourself in another's shoes". It matters because the skill of empathy can help you succeed in your professional life. It can boost performance". That is to say, Empathy influences overall organizational performance and individual performance and well-being at a workplace. That is why, recent research is paying more and more attention to the effects of empathy on others. As we just saw in previous slide companies integrate empathy into their business strategies, because they think it'll help them to provide better services to their clients. We don't want to dwell too long on the private sector, but to bring it back to our context, of the importance of empathy for civil servants. Empathy is important for civil servants because public service organizations are challenging workplaces. That can be subject to emotionally demanding situations; you face demands of politicians, colleagues, clients etc. Empathy towards yourself, toward others, and towards the citizens you serve can help you navigate this space better. It can help you at the job and it can improve services for your clients, because you consciously empathize with their needs, take their point of view, understand their concerns. This is especially relevant in a country where many people face severe hardship in daily lives and depend very much upon decisions you make!! We can find various examples of bureaucrats who are/were known for their empathic behavior towards others. For instance, Consider the example of Late KSD who recently passed away in the plane crash in Karachi? In his short career in the civil service he had made a name for himself as a "go getter" and person who delivered public service to the citizens. But not only Sherdil's repute was that of an honest, efficient, competent and above all always ready-to-help officer. He was famous for his empathy towards colleagues and citizens. Famous for helping his junior colleagues, going the extra mile when they were down and out. Here you have just one example where you have a high performing bureaucrat, admired by many for his devotion and performance, who is also well known for his empathy...Could it be that empathy and associated soft skills may have boosted his performance and helped him to deliver. It seems so. Systematic empirical research backs the idea that empathy can improve performance...also a related question is: why do private corporations train their employees in empathy? What is in for them? After all there is a Cutthroat competition in the corporate world for making profit. The point that I am trying to make it: Have you ever wondered why top multinational firms whose stated aim of existence is to maximize profits why are investing millions on "empathy" workshops? For example, at google, "Every new hire is trained in a "Google Empathy Lab". In the Google's empathy lab, employees are made to put on virtual reality googles and practice their perspective-taking or empathy. The employees are encouraged to take the perspective of homeless person and "see the world from the standpoint of the less fortunate". So in 21st century companies like Google may be investing in empathy to improve their profits and community engagement. So I made a rather bold empirical claim based on anecdotal accounts that empathy may be good for the companies financial performance. In fact a large body of research backs this up. For instance, in one prominent study at Stanford by Professor Zaki documents that empathy is more 'useful' than selfish behavior. It seems like a myth, being selfish is what will get you ahead but empathy and concern for other is key skill that those around you cherish. Empirical evidence shows that empathy benefits at different levels. First at a personal level, empathic people report to be much happier than less empathetic people. Second at a social level, empathic people have more fulfilling social lives than less empathetic people. Third, in fact empathic managers even have higher sales "Empathic managers are more productive and more successful" We have briefly touched on key findings from seminal studies on empathy that show the the very people who show empathy themselves are most successful. We would have time to go into detail of these study but I did want to give you a flavor of some research in this field...So we will go into detail of one of the studies. For instance, Scott et al., 2010 study 436 employees in a large US multinational. It was found more empathic managers had employees that reported to be happier but not only that they had "more sales"! Measuring higher on empathy scales rose sales up to 20%. Moreover, a sudden introduction of less empathic manager reduces work satisfaction, effort and sales, so the question is What is going on? (emphasis on it) Why is it that empathetic managers are not just report to be happier, their employees are happier but also they have higher sales! The answer is empathy generates trust and increase employee motivation and effort level. In a nutshell, bad bosses are bad for business. In addition, why high-stake decision makers like CEOs, elite bureaucrats and managers need empathy is that empathy is also a social good...Humans are "social animals". Empathy is social good which is valued by others If you are empathic, your subordinates will be more motivated to work with you FOR YOU! Empathy is mutually beneficial. Empathy helps you bring the best out of people. Only by taking the perspective of others can you realize the bottlenecks other people face in accomplishing their tasks and how they may overcome them. Mathieua and Babiak (2015) study 500 employees under 73 bosses. They found those bosses who scored high on "psychopathy test" had least productive employees and sales! "So, as you would have guessed nobody wants to work for bosses that are psychopathic or sociopathic". There are several studies that back the idea that if the team leader is empathic then the whole team performs better. Empathic leaders have better communication and trust with their employees and subordinates. Experimenters exposed empathic style of leadership and found employee quantity of hours put to work increased! Psychological research is suggesting that this may be due to "moral responsibility effect" (Fischer and Ravizza, 2000) It is relatively easier to shirk and "justify" your bad behavior with a bad boss not so easy with a good boss/ Another research on teams and performance, finds something very interesting. If you ask

people on a team: who is the leader of the team? they are not likely to name the designated leader but the "effective leader who helped them out" in other words a colleague who was empathic to their needs, who may or may not be the designated leader. Again "humans are social animals", Empathy begets empathy. For you probationary officers this is of course not a surprise. You must have heard stories of the celebrated bureaucrats, the ones that made the difference! They incidentally also were revered not just their work ethnic and commitment to public service but also their empathy. Qualitative and quantitative evidence backs the idea that empathy is good for you. It is not just the right thing to do but also the most sensible thing to do for your performance.

Table B4: Malleability Treatment Transcript

I want to welcome all of you. I am your instructor for the soft skills workshop which we are starting next week. The purpose of sending you a presentation is to briefly walk you through some of the core concepts which will provide you the background knowledge that is compulsory for the upcoming workshop next week. And the first thing I want to do is, to make you comfortable. Although, this is compulsory lecture to get acquainted with the required material but there is nothing uptight about this presentation. I am really here for your benefit. I hope that is going to be a worthwhile experience for you. In this slide you see the topics that sort of headlines this presentation. We will talk about: What is empathy? Is empathy fixed? Before going in depth in the question of whether empathy is fixed in a person. I would mention some motivating examples that point towards the notion that empathy of person is not an immutable or unchangeable force of nature. After going through the anecdotal accounts, I will discuss some recent empirical research that shows whether empathy changes over time? We will specifically discuss Research on malleability of empathy. So, here are a few interesting definitions of empathy from different sources; this concept has been around for a while, various religious beliefs teach us that it is something that we should practice as human being toward others. There are different definitions of empathy in academic literature. Since there seems to be no universally agreed upon definition of empathy, "we don't need to go into nitty gritty of each specific definition of empathy but in a nutshell, empathy just means putting yourself in another shoes, its taking the perspective of others when making a decision". So the question is, Is empathy fixed? Throughout history anecdotal accounts suggest people can change, people can change in the level of empathy they show to others (From Religion: Hazrat Umar, Khalid bin Waleed (Islamic religious leaders) and their transformation from enemy of the Islam to the greatest champions of Islam. We can find various recent examples of people who are known for their drastic transformation; growing themselves into an empathetic personality. For instance, Consider the example of Majid Nawaz from being international terrorist to running the biggest counter-terrorism organization in Pakistan (Quilliem) that fights the battle against radicalization by presenting alternative narratives to radicalized youth and actual terrorists in jails across the world (see his book "The Radical" for his fascinating story). Many other examples across the world show that people can change in the level of empathy: for instance, some White supremacists in US becoming biggest fighters of minority rights. So, the question is what is going on? These example suggest that one can grow himself in empathy . So I made a rather bold empirical claim based on anecdotal accounts that empathy is not fixed. In fact a large body of research backs this up. For instance, in one prominent study at Stanford Zaki and co-authors show empathy is not fixed in a person. Several studies empathy is nor fixed in a person (see e.g. Zaki and Ochsner, 2012). "Empathy is changeable and can be influenced over time. Empathy is not stable over one's lifetime. It can be developed and cultivated." Survey after surveys also show that empathy of populations changes over time. An important point is: Empathy doesn't come naturally in all situation: For instance: Sometimes we struggle with showing empathy for someone or considering their perspective. That's OK, empathy can be changed. If we don't feel empathy naturally, it doesn't mean that we are incapable of feeling it. empathy is changeable, and that understanding that it can sometimes be difficult to feel empathetic unless we work on it: is important step to developing this important life skill. Another important point is "Empathy is not a constant of nature determined by your upbringing alone, it rises and falls based on the environment around you"). For instance, in United States where most amount of data is available empathy scores have been falling for the last 30 years i.e. empathy in US now is about 50% of what it was 30 years ago. Why is it falling, if it is fixed? And it is not just one measure of empathy but all measures seem to follow this downward trend. This data convinced many psychologists that empathy is malleable, people can grow or fall in empathy. That is exactly what this graph indicates: that empathy is falling over time! If empathy is fixed theory is correct, this graph would not be downward trending. It should be a straight line. Essentially, this is inconsistent with the fixed empathy theory where empathy of individual and populations are fixed over time. This observed decline has put out of business all the psychological theories that had argued earlier empathy was fixed. We have briefly touched on key findings from the seminal study on empathy that show empathy is not fixed. I do want to give you some more flavor of cutting-edge research in this field. So, we will go into detail of couple of the studies. For instance: does empathy change? Empathy changed when they were given perspective of others (VR glasses, research article: Bernard et al., 2018). In the first study when researchers gave virtual reality goggles to people and made them take perspective of others (e.g. see the lives through the eyes of homeless people and beggars), the level of empathy they showed to others skyrocketed both in surveys as well as high-stake decisions). Therefore, being open minded and willing to change and learn, is essential to grow in empathy and develop this skill. A seminal study from Stanford University shows that people who are most rigid in their believe that empathy cannot change in them or others are the least empathetic to begin with. People who believe empathy is inherent and unchangeable disengage from situations where empathy is difficult for them to experience. By contrast, people who believe empathy can be developed, they feel less threatened by perceiving that their empathic abilities are being challenged in a difficult situation. Another study shows that "Resilience training" increased empathy among radicalized Moroccan youth (research article: Feddes et al., 2015). This suggests that "People really change? it hints towards the notion that we need to revise this notion empathy cannot be changed and is fixed, the level of empathy an individual has is not destiny. This also suggests the answer of the puzzling question why the most profitable and biggest firms engage in empathy workshops and "waste" millions if empathy is unchangeable? Can it be that companies like Google and Facebook think empathy is malleable in people? They can inculcate these skills. So, coming back to the basic question we began with, can empathy evolve in a person? Commonsense stories, qualitative and quantitative evidence all point to one conclusion that empathy is malleable and it can change. Empathy is a skill that can be developed. Like any skill it needs work, to understand the needs of others and not just to best serve them but bring the best out of your subordinates. Learning "The art of empathy" needs practice. Qualitative and quantitative evidence backs the idea that empathy is not fixed but malleable. It is a skill that can be developed.

Table B5: Joint Utilitarian and Malleability Treatment Transcript

I want to welcome all of you. I am your instructor for the soft skills workshop which we are starting next week. The purpose of sending you a presentation is to briefly walk you through some of the core concepts which will provide you the background knowledge that is compulsory for the upcoming workshop next week. And the first thing I want to do is, to make you comfortable. Although, this is compulsory lecture to get acquainted with the required material but there is nothing uptight about this presentation. I am really here for your benefit. I hope that is going to be a worthwhile experience for you. In this slide you see the topics that sort of headlines this presentation; We will talk about, what is empathy, why it matters, why we need to talk about it. Then we will discuss qualitative and quantitative evidence to underscore the significance of empathy for your performance. In the last part of the presentation, I will discuss some recent empirical research that show whether empathy is beneficial for you and if empathy changes over time? So, here are a few interesting definitions of empathy from different sources; this concept has been around for a while, various religious beliefs teach us that it is something that we should practice as human being towards others. There are different definitions of empathy in academic literature. Since there seems to be no universally agreed upon definition of empathy, we don't need to go into nitty gritty of each specific definition of empathy but in a nutshell empathy is putting yourself in another shoes. It matters because the skill of empathy can help you succeed in your professional life. It can boost performance. That is to say, empathy influences overall organizational performance and individual performance and well-being at a workplace. That is why, recent research is paying more and more attention to the effects of empathy on others Empathy is important for civil servants because public service organizations are challenging workplaces. That can be subject to emotionally demanding situations; you face demands of politicians, colleagues, clients etc. Empathy towards yourself, toward others, and towards the citizens you serve can help you navigate this space better, it can help you at the job and it can improve services for your clients, because you consciously empathize with their needs, take their point of view, understand their concerns. This is especially relevant in a country where many people face severe hardship in daily lives and depend very much upon decisions you make. We can find various examples of bureaucrats who are/were known for their empathic behavior towards others. For instance, consider the example of Late KSD who recently passed away in the plane crash in Karachi. In his short career in the civil service he had made a name for himself as a "go getter" and person who delivered public service to the citizens. But not only Sherdil's repute was that of an honest, efficient, competent and above all always ready-to-help officer. He was famous for his empathy towards colleagues and citizens. Famous for helping his junior colleagues, going extra mile when they were down and out. Here you have just one example where you have a high performing bureaucrat, admired by many for his devotion and performance, who is also well known for his empathy ... Could it be that empathy and associated soft skills may have boosted his performance and helped him to deliver. It seems so. Systematic empirical research backs the idea that empathy can improve performance. Also, a related question is: why do private corporations train their employees in empathy? What is in for them? After all there is a cutthroat competition in the corporate world for making profit. The point that I am trying to make it: Have you ever wondered why top multinational firms whose stated aim of existence is to maximize profits why are investing millions on empathy workshops? •For example, at google, "Every new hire is trained in a "Google Empathy Lab". in the Google's empathy lab, employees are made to put on virtual reality googles and practice their perspective-taking or empathy. The employees are encouraged to take the perspective of homeless person and "see the world from the standpoint of the less fortunate. So in 21st century companies like Google may be investing in empathy to improve their profits and community engagement. So I made a rather bold empirical claim based on anecdotal accounts that empathy may be good for the company's financial performance. In fact a large body of research backs this up. For instance, in one prominent study at Stanford. Empathy benefits all involved. Professor Zaki documents that empathy is more 'useful' than selfish behavior. It seems like a myth, being selfish is what will get you ahead but empathy and concern for other is key skill that those around you cherish. Empirical evidence shows that Empathy benefits at different levels. First at a personal level, empathic ate people report to be much happier than less empathetic people. Second at a social level, empathic people have more fulfilling social lives than less empathetic people. Third, In fact empathic managers even have higher sales. Empathic managers are more productive and more successful. We have briefly touched on key findings from seminal studies on empathy that show empathy benefits the very people who show empathy themselves. We would have time to go into detail of these study but I did want to give you a flavor of some cutting edge research in this field...So we will go into detail of one of the studies. For instance, empathy is beneficial to all stakeholders- An example of a Research Study: Scott et al., 2010 study 436 employees in a large US multinational. It was found more empathic managers had employees that reported to be happier but not only that they had "more sales"! Managers measuring higher on empathy scales had sales up to 20% higher. Moreover, a sudden introduction of less empathic manager reduces work satisfaction, effort and sales. So, the question is what is going on? (emphasis on it) Why is it that empathetic managers are not just report to be happier, their employees are happier but also they have higher sales. The answer is empathy generates trust and increases employee motivation and level of effort. In a nutshell, bad bosses are bad for business. In addition, why high-stake decision makers like CEOs, elite bureaucrats and managers need empathy is that empathy is also a social good. Empathy is a "social good". Humans are "social animals". Empathy is social good which is valued by others. If you are empathic, your subordinates will be more motivated to work with you, for you! Empathy is mutually beneficial. Empathy helps you bring the best out of people. Only by taking the perspective of others can you realize the bottlenecks other people face in accomplishing their tasks and how they may overcome them. Mathieua and Babiak (2015) study 500 employees under 73 bosses. They found those bosses who scored high on "psychopathy test" had least productive employees and sales!•" So, as you would have guessed nobody wants to work for bosses that are psychopathic or sociopathic". Empathy reduces shirking by subordinates. There are several studies that back the idea that if the team leader is empathic then the whole team performs better. Empathic leaders have better communication and trust with their employees and subordinates. Experimenters exposed empathic style of leadership and found employee quantity of hours put to work increased! Psychological research is suggesting that this may be due to "moral responsibility effect" (Fischer and Ravizza, 2000). It is relatively easier to shirk and "justify" your bad behavior with a bad boss not so easy with a good boss. Another research on teams and performance, finds something very interesting. If you ask people on a team, who is the leader of the team? they are not likely to name the designated leader but the "effective leader who helped them out" in other words a colleague who was empathic to their needs, who may or may not be the designated leader. Again "humans are social animals, empathy begets empathy. Ok, so empathy may be useful but does it matter if empathy is fixed and determined force of nature? So the next question is whether is empathy fixed? Throughout history we have several examples that people can change, people can change in the level of empathy they show toward others (From Religion: Hazrat Umar, Khalid bin Waleed (Islamic religious leaders) and their transformation from enemy of the Islam to the greatest champions of Islam. We can find various recent examples of people who are known for their drastic transformation; growing themselves into an empathetic personality. For instance, Consider the example of Majid Nawaz from being international terrorist to running the biggest counter-terrorism organization in Pakistan (Quilliem) that fights the battle against radicalization by presenting alternative narratives to radicalized youth and actual terrorists in jails across the world (see his book "The Radical" for his fascinating story). Many other examples across the world show that people can change in the level of empathy: for instance, some White supremacists in US becoming biggest fighters of minority rights. So, the question is what is going on? These example suggest that one can grow himself in empathy. So I made a rather bold empirical claim based on anecdotal accounts that empathy is not fixed. In fact a large body of research backs this up. For instance, in one prominent study at Stanford Zaki and co-authors show empathy is not fixed in a person. Several studies show empathy is nor fixed in a person (see e.g. Zaki and Ochsner, 2012). "Empathy is changeable and can be influenced over time. Empathy is not stable over one's lifetime. It can be developed and cultivated." Survey after surveys also show that empathy of populations changes over time. An important point is: Empathy doesn't come naturally in all situation: For instance: Sometimes we struggle with showing empathy for someone or considering their perspective. That's ok, empathy can be changed. If we don't feel empathy naturally, it doesn't mean that we are incapable of feeling it. empathy is changeable, and that understanding that it can sometimes be difficult to feel empathetic unless we work on it: is important step to developing this important life skill. Another important point is "Empathy is not a constant of nature determined by your upbringing alone, it rises and falls based on the environment around you"). For instance, in United States where most amount of data is available empathy scores have been falling for the last 30 years i.e. empathy in US now is about 50% of what it was 30 years ago. Why is it falling, if it is fixed? And it is not just one measure of empathy but all measures seem to follow this downward trend. This data convinced many psychologists that empathy is malleable, people can grow in empathy or they can fall in empathy. That is exactly what this graph indicates: that empathy is falling over time! If empathy is fixed theory is correct, this graph would not be downward trending. It should be a straight line. Essentially, this is inconsistent with the fixed empathy theory where empathy of individual and populations are fixed over time. This observed decline has put out of business all the psychological theories that had argued earlier empathy was fixed. We have briefly touched on key findings from the seminal study on empathy that show empathy is not fixed. I do want to give you some more flavor of cutting-edge research in this field. So we will go into detail of couple of the studies. For instance: does empathy change? empathy changed when they were given perspective of others (VR glasses, research article: Bernard et al., 2018). In the first study when researchers gave virtual reality goggles to people and made them take perspective of others (e.g. see the lives through the eyes of homeless people and beggars), the level of empathy they showed to others skyrocketed both in surveys as well as high-stake decisions). Therefore, being open minded and willing to change and learn, is essential to grow in empathy and develop this skill. A seminal study from Stanford University shows that people who are most rigid in their believe that empathy cannot change in them or others are the least empathetic to begin with. People who believe empathy is inherent and unchangeable disengage from situations where empathy is difficult for them to experience. By contrast, people who believe empathy can be developed, they feel less threatened by perceiving that their empathic abilities are being challenged in a difficult situation. Another study shows that "Resilience training" increased empathy among radicalized Moroccan youth (research article: Feddes et al., 2015). This suggests that "People really change? it hints towards the notion that we need to revise this notion empathy cannot be changed and is fixed, the level of empathy an individual has is not destiny. This also suggests the answer of the puzzling question why the most profitable and biggest firms engage in empathy workshops and "waste" millions if empathy is unchangeable? Can it be that companies like Google and Facebook think empathy is malleable in people? They can inculcate these skills. So, coming back to the basic question we began with, can empathy evolve in a person and it useful for you? Qualitative and quantitative evidence backs the idea that empathy is not fixed but malleable. It is a skill that can be developed. Qualitative and quantitative evidence also backs the idea that empathy is good for you. It is not just the right thing to do but also the most sensible thing to do for your performance.

Table B6: Attrition in Blood Donation Responses

Table Bo. Attrition in Bloo	Drop-Outs (not answering calls for bloo				
	donations)				
	(1)	(2)	(3)		
	0.010		0.011		
Stand-alone Utilitarian (U)	0.019		0.011		
	(0.033)		(0.057)		
Stand-alone Malleability (M)	-0.006		0.004		
	(0.024)		(0.060)		
Joint Treatment (<i>UM</i>)	0.001		-0.003		
	(0.024)		(0.051)		
Blood Group Told			-0.030		
1			(0.048)		
Blood Group Told X Stand-alone Utilitarian (UXT)		0.001	0.017		
, ,		(0.043)	(0.076)		
Blood Group Told X Stand-alone Malleability (M X T)		-0.042*	-0.019		
		(0.023)	(0.078)		
Blood Group Told X Joint Treatment (<i>UM X T</i>)		-0.020	0.009		
,		(0.016)	(0.059)		
Individual Controls	Yes	Yes	Yes		
Observations	213	213	213		
Mean of dep. var. (placebo)	0.019	0.019	0.019		
p-value (test: $U = UM$)	0.544	0.549	0.549		
p-value (test: $M = UM$)	0.783	0.286	0.286		
<i>p-value</i> (test: $U = M$)	0.471	0.361	0.361		
<i>p-value</i> (test: $UM = U + M$)	0.737	0.603	0.603		

Robust standard errors clustered at individual level appear in brackets. The dependent variable is a dummy for not answering phone call for blood donation. U, M and UM are dummy variables indicating randomly assigned Utilitarian, Malleability and Joint treatments. The estimations obtained from OLS regressions includes the following controls: written test scores, interview test scores, gender, birth in political capitals, asset ownership, income before joining civil service, age, education, foreign visits and occupational group dummies.

Table B7: Impact on Standardized Outcome Variables of Empathy

•	Altruism Game		Charity	y Game
	(1)	(2)	(3)	(4)
Stand-alone Utilitarian (U)	0.551***	0.522***	0.374**	0.452**
	(0.198)	(0.177)	(0.184)	(0.192)
Stand-alone Malleability (<i>M</i>)	-0.174	-0.183	-0.023	-0.027
3 ()	(0.169)	(0.160)	(0.201)	(0.196)
Joint Treatment (<i>UM</i>)	-0.052	-0.151	-0.015	-0.097
tome from (Chr)	(0.087)	(0.107)	(0.201)	(0.194)
Individual Controls	No	Yes	No	Yes
	212	212	0.1.0	0.1.0
Observations	213	213	213	213
Mean of dep. var. (placebo)	-0.064	-0.064	-0.083	-0.083
p-value (test: $U = UM$)	0.004**	0.001**	0.035**	0.004**
p-value (test: $M = UM$)	0.485	0.849	0.967	0.716
p-value (test: $U = M$)	0.004**	0.002**	0.032**	0.012**
<i>p-value</i> (test: $UM = U + M$)	0.107	0.047**	0.180	0.056

Robust standard errors clustered at individual level appear in brackets. The dependent variable is standardized to have a mean of zero and standard deviation of one. U, M and UM are dummy variables indicating randomly assigned Utilitarian, Malleability and Joint treatments. The estimations obtained from OLS regressions includes the following controls: written test scores, interview test scores, gender, birth in political capitals, asset ownership, income before joining civil service, age, education, foreign visits and occupational group dummies. *** p<0.01, ** p<0.05, * p<0.1.

Table B8: Mechanism - Impact of Treatments on Decision Making - Standardized

	Cooperat	ion Game	Coordinat	tion Game	Guessin	ig Game
	(1)	(2)	(3)	(4)	(5)	(6)
C4 1 1 III'I'4 : (ID	0.420**	0.27444	0.402**	0.405*	0.620***	0 (1(***
Stand-alone Utilitarian (U)	0.438**	0.374**	0.482**	0.405*	0.628***	0.616***
	(0.198)	(0.187)	(0.203)	(0.214)	(0.211)	(0.217)
Stand-alone Malleability (<i>M</i>)	0.129	0.118	0.132	0.108	-0.189	-0.180
	(0.174)	(0.177)	(0.181)	(0.190)	(0.183)	(0.182)
Joint Treatment (<i>UM</i>)	0.174	0.123	0.074	0.063	-0.013	-0.042
,	(0.174)	(0.192)	(0.207)	(0.204)	(0.169)	(0.179)
Individual Controls	No	Yes	No	Yes	No	Yes
Observations	213	213	213	213	213	213
Mean of dep. var. (placebo)	-0.185	-0.185	-0.172	-0.172	-0.049	-0.049
p-value (test: $U = UM$)	0.210	0.246	0.045**	0.088	0.001**	0.002**
p-value (test: $M = UM$)	0.810	0.983	0.748	0.803	0.264	0.405
p-value (test: $U = M$)	0.142	0.216	0.048**	0.093	0.000**	0.000**
<i>p-value</i> (test: $UM = U + M$)	0.151	0.173	0.048**	0.117	0.087	0.083

Robust standard errors clustered at individual level appear in brackets. The dependent variable is standardized to have a mean of zero and standard deviation of one. U, M and UM are dummy variables indicating randomly assigned Utilitarian, Malleability and Joint treatments. The estimations obtained from OLS regressions includes the following controls: written test scores, interview test scores, gender, birth in political capitals, asset ownership, income before joining civil service, age, education, foreign visits and occupational group dummies. *** p<0.01, ** p<0.05, * p<0.1.

Table B9: Exploratory Analysis – Alternative Mechanisms – Standardized

	Competitiveness Game	Patience Game	Perseverance Game	Redistribution Game	Risk Aversion Game	Trust Game
	(1)	(2)	(3)	(4)	(5)	(6)
Stand-alone Utilitarian (<i>U</i>)	0.211	-0.022	-0.228	0.339	0.029	0.160
	(0.194)	(0.182)	(0.184)	(0.248)	(0.181)	(0.203)
Stand-alone Malleability (<i>M</i>)	0.030	-0.089	-0.187	0.243	-0.041	-0.097
	(0.196)	(0.226)	(0.196)	(0.228)	(0.202)	(0.215)
Joint Treatment (<i>UM</i>)	0.121	-0.143	0.082	0.207	-0.184	-0.054
	(0.196)	(0.194)	(0.228)	(0.198)	(0.202)	(0.196)
Individual Controls	Yes	Yes	Yes	Yes	Yes	Yes
Observations	213	213	213	213	213	213
Mean of dep. var. (placebo)	-0.107	0.187	0.090	-0.197	0.011	0.063
p-value (test: $U = UM$)	0.658	0.462	0.165	0.434	0.270	0.822
p-value (test: $M = UM$)	0.662	0.804	0.210	0.780	0.499	0.236
p-value (test: $U = M$)	0.368	0.750	0.803	0.651	0.711	0.187
<i>p-value</i> (test: $UM = U + M$)	0.677	0.907	0.096	0.171	0.534	0.683

Robust standard errors clustered at individual level appear in brackets. The dependent variable is standardized to have a mean of zero and standard deviation of one. U, M and UM are dummy variables indicating randomly assigned Utilitarian, Malleability and Joint treatments. The estimations obtained from OLS regressions includes the following controls: written test scores, interview test scores, gender, birth in political capitals, asset ownership, income before joining civil service, age, education, foreign visits and occupational group dummies. These results are also illustrated in Figure 5. *** p<0.01, ** p<0.05, * p<0.1.

Table B10: Impact on Social Media Feeds - Original and Standardized Units

	Fraction of We vs I	Fraction of Us vs Them	Fraction of We vs I (std.)	Fraction of Us vs Them (std.)
	(1)	(2)	(3)	(4)
Stand-alone Utilitarian (<i>U</i>)	0.210	0.437***	0.483	1.138***
	(0.160)	(0.133)	(0.369)	(0.345)
Stand-alone Malleability (M)	0.046	0.061	0.106	0.161
	(0.183)	(0.160)	(0.421)	(0.416)
Joint Treatment (UM)	-0.025	-0.083	-0.057	-0.215
	(0.156)	(0.151)	(0.358)	(0.393)
Individual Controls	Yes	Yes	Yes	Yes
Observations	68	53	68	53
p-value (test: $U = UM$)	0.178	0.0001***	0.178	0.0001***
p-value (test: $M = UM$)	0.713	0.449	0.713	0.449
p-value (test: $U = M$)	0.337	0.021**	0.337	0.021**
p-value (test: $UM = U + M$)	0.303	0.013**	0.303	0.013**

Robust standard errors clustered at individual level appear in brackets. Dependent variable in in odd numbered columns presents fraction of we versus I, while even number columns have fraction of us versus them as dependent variable. The last two columns present results of dependent variables that are standardized to mean 0 and standard deviation of 1. *U*, *M* and *UM* are dummy variables indicating randomly assigned Utilitarian, Malleability and Joint treatment training lectures. The estimations includes the following controls: written test scores, interview test scores, gender, birth in political capitals, asset ownership, income before joining civil service, age, education, foreign visits and occupational group dummies. *** p<0.01, ** p<0.05, * p<0.1.

	Table B11: Effect of Treatments on Perceived Importance of Prosociality									
	(1)	(2)	(3)	(4)	(5)	(6)	(7)	(8)		
	Risk Tolerance	Patienc e	Perseveranc e	Altruis m	Trust in others	Preference for redistribution	Cooperatio n	Competitio n		
Stand-alone Utilitarian (<i>U</i>)	0.198	-0.0196	-0.0655	0.00513	0.0548	-0.132	0.00567	-0.0111		
()	(0.271)	(0.0742	(0.164)	(0.178)	(0.275)	(0.173)	(0.150)	(0.232)		
Stand-alone Malleability (M)	-0.248	-0.127*	-0.303*	-0.106	-0.348	-0.291*	-0.242*	0.100		
	(0.266)	(0.0728	(0.161)	(0.175)	(0.270)	(0.169)	(0.147)	(0.227)		
Joint Treatment (UM)	-0.325	-0.0543	-0.110	0.0266	-0.0785	-0.212	-0.0220	-0.292		
	(0.269)	(0.0737	(0.163)	(0.177)	(0.273)	(0.171)	(0.149)	(0.230)		
Individual Controls	Yes	Yes	Yes	Yes	Yes	Yes	Yes	Yes		
Observations	199	199	199	199	199	199	199	199		

Standard errors clustered at individual level appear in brackets. Dependent variables in Columns 1-8 are a rating on a scale of 1 to 4 with 1 being not important at all and 4 as very important on different traits with the statement "How important do you think the following traits? Risk

tolerance, patience, perseverance, altruism, trust in others, preference for redistribution, cooperation and competition." U, M and UM are dummy variables indicating randomly assigned Utilitarian, Malleability and Joint treatments. The estimates are the normalized treatment effects obtained from the seemingly unrelated regressions with the following controls: written test scores, interview test scores, gender, birth in political capitals, asset ownership, income before joining civil service, age, education, foreign visits and occupational group dummies. *** p<0.01, ** p<0.05, * p<0

Table B12: AES estimates

	Altruism	Perspective Taking	Field Measures	Policy Assessments	Policy Outcomes
	(1)	(2)	(3)	(4)	(5)
U	0.914***	0.485***	0.534***	0.725***	1.745***
	(0.235)	(0.128)	(0.120)	(0.149)	(0.396)
M	-0.256	0.022	0.095	-0.086	0.297
	(0.234)	(0.115)	(0.115)	(0.143)	(0.212)
UM	-0.244	0.056	0.117	-0.183	0.508
	(0.169)	(0.120)	(0.115)	(0.149)	(0.253)
Observations	213	213	207	213	213

All estimates are average effect size estimates. In Column (1), Altruism is based on normalized dictator and charity games. Column (2) is Perspective Taking that is based on guessing, coordination and cooperation games. Column (3), complies our, Field Measures that is based on dummies for blood donations, for setting up an appointment to donate blood, orphanage field visit and volunteering in impoverished schools. Column (4), contains the average effect of Policy Assessments that is based on public sector management and teamwork assessment scores. Finally, in Column (5), the Policy Outcome variable is constructed from sent and funds recommended from Pakistan's Finance Ministry (in Pakistani Rupees) for Orphanage and School renovations. U, M and UM are dummy variables indicating randomly assigned Utilitarian, Malleability and Joint treatments. The estimations are average standardized effect size using the seemingly unrelated regression framework to account for covariance across estimates. The following controls are included: written test scores, interview test scores, gender, birth in political capitals, asset ownership, income before joining civil service, age, education, foreign visits, and occupational group dummies. Standard errors in parentheses are clustered at individual level. Robust standard errors appear in brackets. *** p<0.01, ** p<0.05, * p<0.1

Table B13: Randomization Inference

	(1)	(2)	(3) Empath	(4)	(5) Agreemen	(6)	(7)
	Altruis m Game	Charity Game	y Book Choice	Soft-Skill s Scores	t to Donate	Appointmen t to Donate	Orphanag e Visit
Stand-alone Utilitarian (<i>U</i>)	0.061	0.215	0.232	0.151**	0.225	0.247	0.217
	(0.003) ***	(0.019)	(0.019)	(0.000) ***	(0.019) **	(0.005) ***	(0.026) **
	{0.007} ***	{0.028 } **	{0.004} ***	{0.000} ***	{0.016} **	{0.005} ***	{0.025} **
Individual Controls	Yes	Yes	Yes	Yes	Yes	Yes	Yes
Observations	213	213	213	213	207	207	213
Mean of dep. var. (placebo)	0.498	0.604	0.46	0.509	0.216	0.176	0.264

p-value corresponding to clustered standard errors at individual level appear in parentheses, while p-value from permutation inference are in reported in curly brackets. U is a dummy variable indicating randomly assigned Utilitarian treatment. All estimations include the following controls: written test scores, interview test scores, gender, birth in political capitals, asset ownership, income before joining civil service, age, education, foreign visits and occupational group dummies. M and UM i.e. Malleability and Joint treatment lectures are also added as controls as in the baseline specification. *ritest* in Stata is implemented with 1000 iterations to perform the permutation inference test. *** p<0.01, ** p<0.05, * p<0.1.

Table B14: Robustness to Multiple Hypothesis Testing

	Altruism Game	Charity Game	Cooperation Game	Coordination Game	Guessing Game	Competition Game	Patience Game	Perseverance Game	Redistribution Game	Risk Aversion Game	Trust Game
	(1)	(2)	(3)	(4)	(5)	(6)	(7)	(8)	(9)	(10)	(11)
Stand-alone Utilitarian (<i>U</i>) p-value	0.0608 (0.003)***	0.215 (0.019)**	0.136 (0.005)***	0.0655 (0.059)*	0.116 (0.047)**	0.106 (0.265)	-0.0013 6 (0.939)	-0.0696 (0.215)	0.0130 (0.207)	0.00894 (0.848)	0.0620 (0.814)
Sharpened q-value FWER p-value	[0.090]* {0.004}***	[0.145] {0.028}**	[0.090]* {0.007}***	[0.094]* {0.073}*	[0.097]* {0.054}*	[1.000] {0.271}	[1.000] {0.945}	[1.000] {0.253}	[1.000] {0.120}	[1.000] {0.861}	[1.000] {0.813}
Stand-alone Malleability (<i>M</i>)	-0.0213	-0.0127	-0.0398	0.0175	0.0368	0.0178	-0.0086 6	-0.0571	0.00993	-0.0107	-0.187
p-value Sharpened q-value FWER p-value	(0.255) [1.000] {0.300}	(0.892) [1.000] {0.887}	(0.323) [1.000] {0.340}	(0.568) [1.000] {0.581}	(0.505) [1.000] {0.533}	(0.851) [1.000] {0.851}	(0.694) [1.000] {0.654}	(0.340) [1.000] {0.339}	(0.264) [1.000] {0.226}	(0.837) [1.000] {0.831}	(0.504) [1.000] {0.466}
Joint Treatment (<i>UM</i>)	-0.0172 (0.167)	-0.0461 (0.619)	-0.00924 (0.815)	0.0101 (0.759)	0.0381 (0.523)	0.0524 (0.582)	-0.0134 (0.475)	0.0249 (0.721)	0.00825 (0.287)	-0.0470 (0.378)	-0.230 (0.365)
Sharpened q-value FWER p-value	[1.000] {0.409}	[1.000] {0.613}	[1.000] {0.827}	[1.000] {0.754}	[1.000] {0.525}	[1.000] {0.586}	[1.000] {0.494}	[1.000] {0.682}	[1.000] {0.322}	[1.000] {0.357}	[1.000] {0.378}
Sample Size	213	213	213	213	213	213	213	213	213	213	213

Notes: The baseline p-values corresponding to robust standard errors clustered at individual level appear in parenthesis. <u>Anderson (2008)</u> notes, sharpened q-values can be less than unadjusted p-values when many hypotheses are rejected, because if there are many true rejections, you can tolerate several false rejections too and still maintain a low false discovery rate. <u>List et al., (2019)'s</u> familywise error rate corrected (FWER) p-values are reported in curly brackets. In the reported results of FWER p-values, we pool p-values across both outcomes and treatments in a single family.